RESEARCH CENTRE

Inria Centre at Université Grenoble Alpes

IN PARTNERSHIP WITH: Université de Grenoble Alpes

2023 ACTIVITY REPORT

Project-Team MICROCOSME

Analysis, engineering, and control of microorganisms

DOMAIN Digital Health, Biology and Earth

THEME Modeling and Control for Life Sciences



Contents

Pı	oject	t-Team MICROCOSME	1
1	Tea	m members, visitors, external collaborators	2
2	Ove	erall objectives	3
3	3.1 3.2 3.3	Bearch programGenome-scale analysis of microbial physiologyNatural and engineered resource allocation strategies in microorganismsVariability and robustness of microbial adaptationAnalysis and control of microbial communities	4 4 4 4
4	4.1	plication domains Biotechnology and bioeconomy Health	6 6 6
5	Soc	ial and environmental responsibility	6
6	Hig	chlights of the year	6
8	 7.1 7.2 New 8.1 8.2 8.3 	 7.2.1 Automated mini-bioreactor platform for (dynamical) monitoring and control of microbial cultures <i>v</i> results Resource allocation models of bacterial growth 	7 7 7 8 8 9 9 9 10 10 10 11
	8.48.58.68.7		13
9		tnerships and cooperations	15
	9.2 9.3	International initiatives 9.1.1 Associate Teams in the framework of an Inria International Lab or in the framework of an Inria International Program 9.1.2 Informal international partners 9.1.3 Visits to international teams European initiatives	15 15 15 15 15 16
	9.4	Regional initiatives	16

10 Dissemination	7
10.1 Promoting scientific activities	7
10.1.1 Scientific events: organisation 1	
10.1.2 Scientific events: selection 1	7
10.1.3 Journal	7
10.1.4 Invited talks and seminars	7
10.1.5 Scientific evaluation and expertise	.8
10.1.6 Research administration	9
10.1.7 Recruitment committees	9
10.2 Teaching - Supervision - Juries 1	9
10.2.1 Teaching	9
10.2.2 Supervision	20
10.2.3 Juries	21
10.2.4 Teaching administration	21
10.3 Popularization	21
10.3.1 Interventions	21
	22
11.1 Major publications	2
11.2 Publications of the year	:3
11.3 Cited publications	:4

Project-Team MICROCOSME

Creation of the Project-Team: 2021 October 01

Keywords

Computer sciences and digital sciences

- A3.1.1. Modeling, representation
- A3.4.5. Bayesian methods
- A6.1.1. Continuous Modeling (PDE, ODE)
- A6.1.2. Stochastic Modeling
- A6.2.1. Numerical analysis of PDE and ODE
- A6.2.4. Statistical methods
- A6.3.1. Inverse problems
- A6.3.2. Data assimilation
- A6.3.3. Data processing
- A6.4.1. Deterministic control

Other research topics and application domains

- B1. Life sciences
- B1.1.2. Molecular and cellular biology
- B1.1.4. Genetics and genomics
- B1.1.7. Bioinformatics
- B1.1.8. Mathematical biology
- B1.1.10. Systems and synthetic biology
- B2.2.4. Infectious diseases, Virology
- B4.3.1. Biofuels

1 Team members, visitors, external collaborators

Research Scientists

- Delphine Ropers [Team leader, INRIA, Senior Researcher, Professeur attaché à l'UGA, HDR]
- Eugenio Cinquemani [INRIA, Senior Researcher, HDR]
- Aline Marguet [INRIA, Researcher]
- Hidde de Jong [INRIA, Senior Researcher, HDR]

Faculty Member

• Johannes Geiselmann [UGA, Professor]

Post-Doctoral Fellows

- Arnaud Belcour [INRIA, Post-Doctoral Fellow, from Sep 2023]
- Claudia Fonte Sanchez [UGA, Post-Doctoral Fellow, from May 2023]

PhD Students

- Rand Asswad [INRIA]
- Ignacia Cancino Aguirre [INRIA]
- Thibault Clavier [UGA]
- Charles Medous [UGA]
- Emrys Reginato [INRIA]
- Maaike Sangster [INRIA, until Feb 2023]

Technical Staff

- Soraya Arias [INRIA, Engineer]
- Ludovic Leau-Mercier [INRIA, Engineer]

Interns and Apprentices

- Eugene Ferragu [INRIA, Intern, from Oct 2023]
- Gwendal Le Guennec [ENS DE LYON, Intern, from Jun 2023 until Jul 2023]

Administrative Assistant

• Diane Courtiol [INRIA]

Visiting Scientist

• Antrea Pavlou [UNIV ZURICH]

External Collaborators

- Muriel Cocaign-Bousquet [INRAE, Toulouse Biotechnology Institute, HDR]
- Thibault Etienne [Gencovery, until Mar 2023]

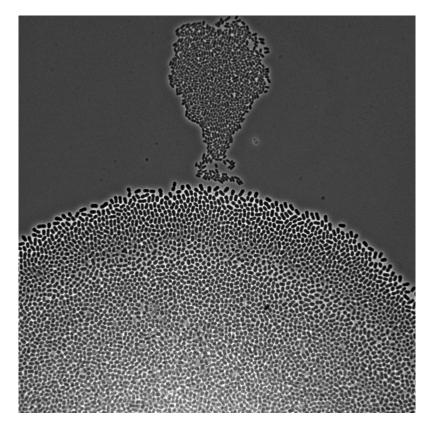


Figure 1: *Microscopy image of Escherichia coli bacteria growing on a solid nutrient medium.* Some bacteria have grown in the form of a hot air balloon (top) which, by colonizing the surface, will soon fuse with a second, bigger colony (bottom). The bacteria are rod shaped, $2 \mu m \log$, and divide every 20 minutes in the conditions in which the picture was taken. Credit: Antrea Pavlou, December 2020.

2 Overall objectives

MICROCOSME combines computational and experimental approaches for the analysis, engineering, and control of the growth of microorganisms. Understanding and controlling the dynamics of bacterial growth is vitally important in health, medicine, biotechnology, and food industries, for instance to halt the growth of pathogens or stimulate the growth of probiotics or industrial microorganisms.

We develop multiscale models of growth, where the macroscopic observable, growth of a microbial population or community, depends on various metabolic pathways and regulatory mechanisms operating at microscopic scales within the cells. We use our (deterministic or stochastic) models to interpret experimental data or to infer the underlying growth processes from the data. This requires developing a platform for the automation of experiments, as well as methods and software for model estimation and data analysis. The analysis of microbial growth calls for new methodologies at the interface of microbiology, control theory, applied mathematics, computer science, biophysics, and molecular biology, which also leads to contributions in all of these fields. Our workhorse for the realization of the human gut, *E. coli* is the model organism *par excellence* in microbiology and a popular platform for bio-based chemical production. We intend to extend approaches developed in-house for this specific microbe to other microorganisms including pathogens.

MICROCOSME has been created on October 1st, 2021. A recomposition and follow-up of former IBIS project-team, MICROCOSME unites researchers from Inria and the Laboratoire Interdisciplinaire de Physique (CNRS UMR 5588) at Université Grenoble Alpes.

3 Research program

The research program of MICROCOSME is articulated around four research axes combining theory and experiments, which are illustrated in Figure 2 and detailed below.

3.1 Genome-scale analysis of microbial physiology

The molecular foundations of bacterial growth remain little understood today, because they involve large biochemical networks with physical and regulatory interactions across different levels of cellular organization. We investigate at the genome scale how the dynamics of gene expression and metabolism leads to microbial growth, using a combination of mathematical models and high-throughput data. The challenge is to integrate, in models of thousands of equations, multiple and heterogeneous datasets on the metabolic, transcriptomic, and proteomic level. We typically use constraint-based models to investigate the relations between microbial growth and metabolism, while the effect of growth on mRNA stability is analysed by means of non-linear mixed-effect models.

3.2 Natural and engineered resource allocation strategies in microorganisms

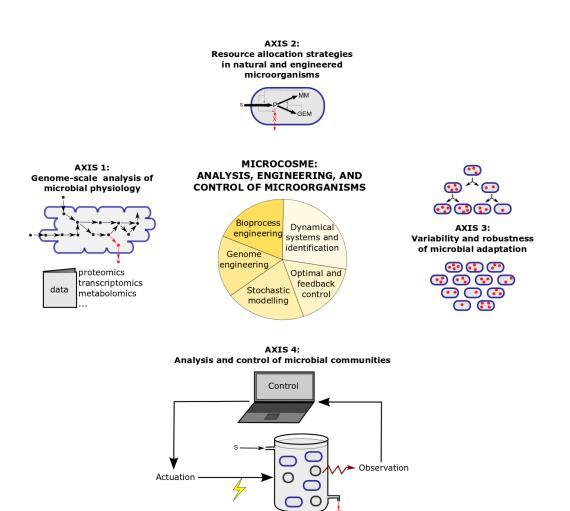
Microorganisms have evolved strategies to allocate their resources to different cellular functions and thus adjust their growth rate to fluctuating environments. We study these natural resource allocation strategies, by viewing cells as self-replicators that can be described using coarse-grained models and analysed by means of optimal and feedback control theory. The models take the form of systems of 5-10 nonlinear ordinary differential equations, with parameters estimated from published data or data obtained from dedicated experiments. Experimental work in the lab allows to validate model predictions on the single-cell and population level and to engineer new strategies for the reallocation of cell resources from growth to bioproduction.

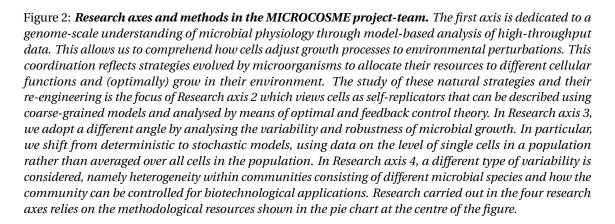
3.3 Variability and robustness of microbial adaptation

The development of experimental techniques and the use of video-microscopy have led to a growing number of high-quality data showing the heterogeneity among cells in a population. We combine these single-cell data with models describing the stochastic dynamics of individual cells, such as birth-death processes, branching processes, and mixed-effect models. The models allow to investigate the origins of heterogeneity and its role in the adaptation of microorganisms to environmental changes, and to leverage population heterogeneity for biotechnological applications. In practice, this requires the extension of modelling approaches by taking into account the specificities of heterogeneity, as well as the development of appropriate methods and software for the inference of models and of biological quantities from quantitative time-course profiles of the microbial response to environmental changes.

3.4 Analysis and control of microbial communities

Heterogeneity also arises within communities consisting of different microbial species. Understanding microbial interactions is a challenging task that goes well beyond the characterization of single species, and offers great opportunities for applications, such as the control of the community for bioproduction. Indeed, suitably constructed microbial consortia carry the potential to outperform single species in the accomplishment of processes of societal interest, such as biofuel synthesis. On the theoretical side, we develop (deterministic or stochastic) models of microbial dynamics similar to those in the three other research axes, which can be used to investigate new control approaches for microbial communities. On the experimental side, the application of control strategies for biotechnological applications requires the engineering of microbial strains and the automation of experiments. To that aim we have been developing a platform for feedback control experiments allowing the real-time monitoring, data processing, evaluation, and application of control laws.





4 Application domains

The research agenda of MICROCOSME is interdisciplinary in nature, driven by fundamental questions in biology, which we address by a combination of mathematical, computational, and experimental tools. This enables us to develop and share with partners a know-how useful to address challenging problems in health, bioeconomy, and biotechnology.

4.1 Biotechnology and bioeconomy

Bioproduction imposes a strong metabolic burden on microorganisms, detrimental to their growth and the production yield. Our studies of natural resource allocation strategies lead us to explore and engineer various reallocation strategies to improve bioproduction through growth control. For instance, in the past, we have successfully implemented a growth switch in *E. coli* bacteria, aiming at shuttling resources, away from protein synthesis (key for bacterial growth) to the high-yield production of a metabolite of interest (glycerol) [7][27]. We also develop and test control strategies for synthetic microbial communities, composed of populations of different *E. coli* strains or in consortia with other species. In the wake of our studies on the relation between growth and metabolism, we develop bioeconomy strategies for the valorisation of vegetal waste into value-added product. In one project, notably, we aim at designing *E. coli* strains able to efficiently degrade carbon sources derived from pre-treatment of agricultural and forestry residues (Section 9).

4.2 Health

Numerous *Mycobacteria* species pose serious threats to human and animal health. *Mycobacteria tuberculosis* strains are also known to withstand several of the antibiotics used to treat the infection. We have started to extend our microbial physiology analyses by means of constraint-based models to understand the molecular control of mycobacterial growth and characterize the relations between metabolism, pathogenicity, and growth phenotype of mycobacterial species. This may lead, in the long term, to the development of new treatments for curing tuberculosis and other mycobacterial infections.

5 Social and environmental responsibility

Several of our research activities have a direct societal impact. Our work on *Mycobacteria* addresses important questions of public health, while the project on the degradation and valorisation of vegetal waste meet European efforts in Circular Bioeconomy to replace fossil feedstock with renewable resources. Our recently accepted Clean Energy Transition Partnership project will allow us to address the issue of microbial risks associated with underground gas storage, as part of Europe's efforts to develop innovative energy system solutions towards net-zero by 2050.

6 Highlights of the year

In a recent paper published in *eLife* [14], we developed a coarse-grained resource allocation model to investigate the quantitative relationship between growth rate and growth yield in different strains of the bacterium *Escherichia coli*. The model, which has been validated using a large number of datasets, shows that there is no simple correlation between growth rate and growth yield, as is usually assumed.

A recent collaboration with BRGM has led MICROCOSME to explore new avenues in environmental microbiology as part of the European HyLife project on microbial risks associated with hydrogen underground storage.

7 New software, platforms, open data

7.1 New software

7.1.1 ODIN+

Name: Platform for advanced monitoring, control and optimisation of bioprocesses

Keywords: Systems Biology, Biotechnology, Automatic control, Monitoring

- **Functional Description:** This application proposes a framework for on-line supervision of bioreactors. It gathers the data sampled from different on-line and off-line sensors. ODIN+ is a distributed platform, enabling remote monitoring as well as remote data acquisition. More originally, it enables researchers and industrials to easily develop and deploy advanced control algorithms, optimisation strategies, together with estimates of state variables or process state. It also contains a process simulator which can be harnessed for experimentation and training purposes. It is modular in order to adapt to any plant and to run most of the algorithms, and it can handle the high level of uncertainties that characterises the biological processes. The architecture is based on Erlang, and communication between modules through a MQTT Broker with Python for running the algorithms. ODIN+ is developed in collaboration with the INRIA MICROCOSME research team.
- Authors: Nicolas Niclausse, Nicolas Chleq, Jean-Luc Szpyrka, Pierre Fernique, Thibaud Kloczko, Tamas Muszbek, Amine Lahouel, Olivier Bernard, Eugenio Cinquemani

Contact: Olivier Bernard

7.1.2 GNA

Name: Genetic Network Analyzer

Keywords: Model Checking, Bioinformatics, Gene regulatory networks, Qualitative simulation

- **Scientific Description:** Genetic Network Analyzer (GNA) is the implementation of methods for the qualitative modeling and simulation of gene regulatory networks developed in the IBIS (now MICROCOSME) project-team.
- **Functional Description:** The input of GNA consists of a model of the regulatory network in the form of a system of piecewise-linear differential equations (PLDEs), supplemented by inequality constraints on the parameters and initial conditions. From this information, GNA generates a state transition graph summarizing the qualitative dynamics of the system. In order to analyze large graphs, GNA allows the user to specify properties of the qualitative dynamics of a network in temporal logic, using high-level query templates, and to verify these properties on the state transition graph by means of standard model-checking tools, either locally installed or accessible through a remote web server.
- **Release Contributions:** (1) it supports the editing and visualization of regulatory networks, in an SBGNcompatible format, (2) it semi-automatically generates a prototype model from the network structure, thus accelerating the modeling process, and (3) it allows models to be exported in the SBML Qual standard.

Publications: hal-01417975, hal-03094873, hal-00762122

Contact: Hidde de Jong

Participants: Hidde de Jong, Delphine Ropers

Partner: UGA

7.1.3 WellInverter

Name: WellInverter

Keywords: Bioinformatics, Statistics, Data visualization, Data modeling

- Scientific Description: WellInverter is a web application that implements linear inversion methods for the reconstruction of gene expression profiles from fluorescent or luminescent reporter gene data. WellInverter makes the methods available to a broad audience of biologists and bioinformaticians. In particular, we have put in place a parallel computing architecture with a load balancer to distribute the analysis queries over several back-end servers, redesigned the graphical user interface, and developed a plug-in system for defining high-level routines for parsing data files produced by microplate readers from different manufacturers.
- **Functional Description:** As input, WellInverter reads the primary data file produced by a 96-well microplate reader, containing time-series measurements of the absorbance (optical density) as well as the fluorescence and luminescence intensities in each well (if available). Various modules exist to analyze the data, in particular for detecting outliers, subtracting background, estimating growth rates, promoter activities and protein concentrations, visualizing expression profiles, synchronizing replicate profiles, etc. The computational core of the web application consists of the Python library WellFARE.

URL: https://team.inria.fr/ibis/wellinverter/

Publications: hal-01217800, hal-02195461

Contact: Hidde de Jong

Participants: Delphine Ropers, Hidde de Jong, Johannes Geiselmann

Partner: UGA

7.1.4 WellFARE

Name: WellFARE

Keywords: Bioinformatics, Statistics, Data visualization, Data modeling

- **Scientific Description:** WellFARE is a Python library implementing linear inversion methods for the reconstruction of gene expression profiles from fluorescent or luminescent reporter gene data. WellFARE form the computational core of the WellInverter web application.
- **Functional Description:** As input, WellFARE reads the primary data file produced by a 96-well microplate reader, containing time-series measurements of the absorbance (optical density) as well as the fluorescence and luminescence intensities in each well (if available). Various functions exist to analyze the data, in particular for detecting outliers, subtracting background, estimating growth rates, promoter activities and protein concentrations, visualizing expression profiles, synchronizing replicate profiles, etc. WellFARE is the computational core of the web application WellInverter.

URL: https://github.com/ibis-inria/wellfare

Publication: hal-01217800

Contact: Hidde de Jong

Participants: Delphine Ropers, Johannes Geiselmann, Hidde de Jong

Partner: UGA

7.2 New platforms

Participants: Soraya Arias, Eugenio Cinquemani, Johannes Geiselmann, Ludovic Léau-Mercier.

7.2.1 Automated mini-bioreactor platform for (dynamical) monitoring and control of microbial cultures

Advanced dynamical experiments with microbial cultures require regular, complex measurement operations over several days or weeks. Manual execution by human operators is error-prone and exposed to weak reproducibility, besides being a poor utilisation of human resources. Reactive control experiments, in addition, necessitate online calculation of control actions in response to all acquired measurements. MICROCOSME is actively developing an automated platform for automated monitoring and reactive control experiments on microbial cultures. The platform consists of a system of mini-bioreactors connected to nutrient sources and measurement devices via a pump-based fluidic network, and it also supports optogenetic control. Computer-operated by software ODIN+ (Section 7.1) as well as via platform-specific software developments, it enables automated monitoring and online data processing, as already achieved in week-long experiments over several bioreactors [21], and it will be exploited for feedback control experiments as part of the ongoing (Section 9) and future research projects of the group.

8 New results

8.1 Resource allocation models of bacterial growth

Participants: E. Cinquemani, H. de Jong, J. Geiselmann, A. Pavlou, D. Ropers.

Various mathematical approaches have been used in the literature to describe the networks of biochemical reactions involved in microbial growth. With different levels of detail, the resulting models provide an integrated view of these reaction networks, including the transport of nutrients from the environment and their conversion into biomass. Recent work has shown that coarse-grained models of resource allocation can account for a number of empirical regularities relating the macromolecular composition of the cell to the growth rate. A well-known example of such a growth law is the linear relation between the growth rate and the ribosomal protein concentration.

In collaboration with the BIOCORE project-team and Tomas Gedeon, invited professor from Montana State University in our team in 2019, we developed a coarse-grained resource allocation model to account for the observation that different strains of a microorganism growing in the same environment display a wide variety of growth rates and growth yields. We used our model to test the hypothesis that different resource allocation strategies, corresponding to different compositions of the proteome, can account for this rate-yield variability. The model predictions were verified by means of a database of hundreds of published rate-yield and uptake-secretion phenotypes of *Escherichia coli* strains grown in standard laboratory conditions. We found a very good quantitative agreement between the range of predicted and observed growth rates, growth yields, and glucose uptake and acetate secretion rates. These results support the hypothesis that resource allocation is a major explanatory factor of the observed variability of growth rates and growth yields across different bacterial strains. The model thus provides a fundamental understanding of quantitative bounds on rate and yield in *E. coli* and other microorganisms. It may also be useful for the rapid screening of strains in metabolic engineering and synthetic biology. An article based on this work has been published in the journal *eLife* [14].

While these studies focus on steady-state or balanced growth, such conditions are rarely found in natural habitats, where microorganisms are continually challenged by environmental fluctuations. This requires microbial cells to continually adapt their functioning and the allocation of resources to gene expression and different metabolic functions. In the framework of the PhD thesis of Antrea Pavlou, we studied resource allocation on the experimental level using a combination of fluorescent reporter genes, time-lapse fluorescence microscopy and statistical inference techniques. The results of this study are currently being prepared for publication.

8.2 Community text book: Economic Principles in Cell Biology

Participant: H. de Jong.

The Economic Cell Collective is a group of researchers, informally coordinated by Wolfram Liebermeister (INRAE), with an interest in the analysis of the functioning of (microbial) cells from an economic perspective. In particular, the growth of microorganisms is seen as an optimization problem consisting in the allocation of limiting resources to cellular functions so as to maximize growth rate or another fitness criterion. One of the most visible outputs of the collective is a free, on-line textbook distributed via a dedicated website and Zenodo. The first version of the book was released in July 2023; updated versions are released every three months. H. de Jong participated in the writing of two chapters of the book. A first chapter deals with coarse-grained models of cellular growth and how they are able to reproduce well-known empirical growth laws [18]. A second chapter deals with the use of dynamic optimization to predict the adaptation of microbial physiology to changes in the environment [19].

8.3 Biotechnological applications of bacterial growth control

Participants: H. de Jong, J. Geiselmann, T. Clavier.

The ability to experimentally control the growth rate is crucial for studying bacterial physiology. It is also of central importance for applications in biotechnology, where often the goal is to limit or even arrest growth. Growth-arrested cells with a functional metabolism open the possibility to channel resources into the production of a desired metabolite, instead of wasting nutrients on biomass production. In recent years we obtained a foundational result for growth control in bacteria [7], in that we engineered an *E. coli* strain where the transcription of a key component of the gene expression machinery, RNA polymerase, is under the control of an inducible promoter. By changing the inducer concentration in the medium, we can adjust the RNA polymerase concentration and thereby switch bacterial growth between zero and the maximal growth rate supported by the medium. The publication also presented a biotechnological application of the synthetic growth switch in which both the wild-type *E. coli* strain and our modified strain were endowed with the capacity to produce glycerol when growing on glucose. Cells in which growth has been switched off continue to be metabolically active and harness the energy gain to produce glycerol at a twofold higher yield than in cells with natural control of RNA polymerase expression, putting the yield very close to the theoretical maximum.

In the framework of the PhD thesis of Thibault Clavier, we addressed one of the limits of the growth switch that is inherent to the construction of synthetic networks in living microorganisms, namely that the latter evolve over time under the pressure of natural selection. In the case of the growth switch, the selection pressure is particularly high, since any spontaneously arising mutations disabling the inhibition of the expression of the RNA polymerase subunits will cause the population of growth-arrested cells to be taken over by cells that have resumed growth (at the expense of metabolite production). We improved the genetic stability of the growth switch by means of a redundant control mechanism of RNA polymerase expression, reducing the escape frequency to less than one in 10⁹ cells. We deposited a patent of this invention. An article describing the results obtained with the extended growth switch has been submitted. Moreover, this work is the subject of the start-up project Switch2Prod, led by Thibault Clavier.

8.4 Synthetic microbial communities for bioproduction processes: modelling, analysis and real-time monitoring

Participants: S. Arias, R. Asswad, E. Boucher, E. Cinquemani, T. Clavier, H. de Jong, J. Geiselmann, L. Léau-Mercier, M. Sangster.

Modelling, analysis and control of microbial community dynamics is a fast-developing subject with great potential implications in the understanding of natural processes and the enhancement of biotechnological processes. Within the now-ended project IPL COSY, we picked up the challenge to design and investigate the dynamics of synthetically engineered microbial communities with a consortium of Inria partners, and to test control strategies *in vivo*.

In MICROCOSME, in particular, we have addressed the design of a bacterial community of two *E. coli* strains, mimicking mutualistic relationships found in nature, and with the potential to outperform a producer strain working in isolation in the production of a heterologous protein. We developed an ODE model of the key growth phenotypes of the community and their interactions, calibrated the model on literature data, and analysed the model for an in-depth understanding of the conditions supporting coexistence and of the tradeoffs encountered in this production process [10]. With the work of Maaike Sangster, who defended her Ph.D. in May 2023, we have bioengineered one version of the consortium, characterized individual species in batch as well as explored the consortium growth in continuous-flow experiments on an automated platform. Somewhat unexpected results have been obtained experiment-ally, which led to advancements on the modelling and analysis of *E. coli* overflow metabolism in the context of microbial consortia, as included in the thesis [21], and gave us new indications for modifications of the consortium that should enable co-existence. The finalization of this work by a joint effort

of several team members is expected to lead to a paper submission in the near future. As a subsequent challenge, feedback control of the community for stabilization of biomasses to desirable bioproduction regimes remains in the aims of this research direction.

In parallel, we have pushed further the investigation of the synthetic community design for bioproduction optimization. In collaboration with BIOCORE, we considered a generalized version of the synthetic consortium proposed in [10] where both species of the consortium can synthesize a product of interest. In addition to a theoretical analysis of equilibria and coexistence regimes, we showed that the generalized design can indeed outperform our original consortium design based on a single producer species, thus shifting the interest from the commonly evoked concept of division of labor (different tasks for different species) to distribution of labor (same task across different species). This work is now published in [16].

The ANR Ctrl-AB puts related concepts to work for the synergistic growth of *E. coli* and microalgae. As per project goals, vitamin synthesis by modified *E. coli* strains represents a leverage to control vitamindependent growth of suitable algal strains, with the potential to robustify and maximize algal lipid synthesis. On the experimental side, we advanced on the design and synthesis of the bacterial strain in the consortium. Two alternative strategies for controlling bacterial vitamin synthesis via optogenetics are being explored and, together with the lab advancements on optogenetic systems and experimental equipment, will be tested next. On the methodological side, in collaboration with BIOCORE, modelling, analysis and control problems are being addressed with the Ph.D. thesis of Rand Asswad, started in 2022. Toward model-based feedback control of microbial communities, we focused so far on the problem of real-time state estimation of microbial growth in a bioreactor. In connection with a simple algal-bacterial growth model established within Ctrl-AB, we developed, theoretically analyzed and demonstrated in simulation estimation methods for a single species that can be generalized to co-cultures. The work resulted so far in a conference submission, currently under review. It will be extended to co-cultures and integrated into the upcoming work on control of algal-bacterial growth and interaction dynamics in a bioreactor.

8.5 Modelling of carbon and mRNA metabolism in microorganisms

Participants: A. Belcour, I. Cancino-Aguirre, E. Cinquemani, M. Cocaign-Bousquet, H. de Jong, D. Ropers.

The ability to rapidly respond to changing nutrient availability is crucial for microorganisms to survive in many environments. The first step in adjusting metabolism is to reorganise gene expression. It involves fine-tuning of both transcription and mRNA stability by dedicated regulatory interactions. While transcriptional regulation has been extensively studied, the role of mRNA stability during a metabolic switch is poorly understood and often overlooked, as shown by our recent compilation of literature evidence in *E. coli*, in collaboration with the team of Muriel Cocaign-Bousquet at the Toulouse Biotechnology Institute [28]. We also addressed this question in [12], where we combined genome-wide transcriptome and mRNA decay analyses to investigate the role of mRNA stability in the response of *E. coli* to nutrient changes. We demonstrated that while transcription of most genes is down-regulated when glucose is exhausted, concomitant mRNA stabilization of many mRNAs occurs and leads to the upregulation of genes involved in responses to nutrient changes and stresses. The observation of a global stabilization of cellular mRNAs during adaptation to carbon source depletion raises questions about the regulatory mechanisms at work. Are these regulatory mechanisms sufficient to explain the systematic adjustment of mRNA half-lives?

In a follow-up study, we developed a kinetic model of mRNA degradation that allows to propose hypotheses on the regulatory mechanisms at work to adjust mRNA stability to environmental conditions [4]. From a practical point of view, this amounts to infer model parameters from high-throughput biological datasets. In the framework of the ANR project RIBECO (Section 9), we have developed a nonlinear mixed-effects modelling approach for parameter estimation of large-scale mechanistic models from time-series transcriptomics data, which enables biological interpretation of microarray and RNA-Seq gene expression profiles. When integrated in a model describing the degradation kinetics of 4254 mRNAs in *E. coli* cells, the data allowed to identify a new post-transcriptional regulatory mechanism and its targets. The modelling results are being prepared for publication, and their experimental demonstration

will be at the heart of the newly accepted ANR RECOM project, in which the Toulouse Biotechnology Institute and MICROCOSME are partners.

Genome-scale reconstructions of cellular metabolism, such as those used in [12], are often available in public databases for well-studied microorganisms, but this is not the case for poorly studied species. As part of I. Cancino-Aguirre's PhD thesis co-advised by D. Ropers and H. de Jong, Arnaud Belcour's postdoc, and the associate-team GERM (Section 9), we aim to develop such reconstructions from genome sequences for the *Mycobacterium* genus. They will then be combined with growth kinetics data to analyse how differences in carbon metabolism account for the variability in growth rates of mycobacterial species, which include both dangerous pathogens and non-pathogenic bacteria. Inferring metabolic function from sequenced genomes is a difficult problem, but even more so when dealing with microbial communities in natural environments. In a new collaboration with BRGM and the European project HyLife (Section 9), Arnaud Belcour, Hidde de Jong and Delphine Ropers are beginning to address this issue, by using marker gene sequence data to characterise the metabolic activity of underground microbial communities, which may influence the quality of gas storage in underground reservoirs.

8.6 Inference of parameters on lineage trees

Participants: E. Cinquemani, C. Fonte Sanchez, A. Marguet, E. Reginato.

Recent technological developments have made it possible to obtain single-cell measurements of gene expression and, in some cases, the associated lineage information. However, most of the existing methods for the identification of mathematical models of gene expression do not account for the fact that cells undergo divisions and are related to one another through parental relationships. Most methods developed for single-cell data make the simplifying assumptions that cells in a population are independent, thus ignoring cell lineages. The development of statistical tools taking into account the correlations between individual cells is needed in particular to enable the investigation of inheritance of traits in bacterial populations.

With the near-ending Ph.D. project of E. Reginato, we have advanced in the study of tree-structured single-cell gene expression models with mother-daughter inheritance that we had started in a previous publication [9]. Contrary to this previous work, where model inference methods from single-cell gene expression data were developed assuming knowledge of the lineage of the observed cells, the thesis project has been focused on the case where lineage information is not available. We notably explored how well inheritance model parameters can be inferred depending on absence or presence of dynamics in the mean and variance data. In relation with certain literature datasets obtained by videomicroscopy, we developed statistically exact maximum-likelihood estimation methods leveraging correlation of empirical means along generations, and approximate methods also exploiting variance data that we showed to perform well even in absence of transient mean dynamics. Results constitute the object of a conference submission currently under review. Demonstration on the reference datasets is being finalized.

While the above modelling approach to mother-daughter inheritance is of statistical nature, it can be related with mechanisms into play at cell division. For this, within the same Ph.D., we started looking at the regulation of the repartition of multicopy resistance plasmids at cell division and its impact on population growth in selective media. We have developed and compared several individual-based models, with first results on the interplay between plasmid repartition statistics and stochastic cell division modelling in the understanding of the emerging population dynamics. This will be completed and analysed using real data in a future publication. Related to the above studies, Claudia Fonte Sanchez's postdoc in project AnaComBa is looking at individual-based models of population growth and gene expression, and investigating the relation between growth-rate variability across cells and gene expression distribution in population-snapshot data. Theoretical analysis is ongoing and will be subject to publication and subsequent integration with experimental investigations.

8.7 Mathematical analysis of structured branching populations

Participants: C. Fonte-Sanchez, Ch. Medous, A. Marguet.

The investigation of cellular populations at a single-cell level has already led to the discovery of important phenomena, such as the occurrence of different phenotypes in an isogenic population. Nowadays, several experimental techniques, such as microscopy combined with the use of microfluidic devices, enable one to take investigation further by providing time-profiles of the dynamics of individual cells over entire lineage trees. The development of models that take into account the genealogy is an important step in the study of inheritance in bacterial population. In particular, their mathematical analysis is essential for the efficient analysis of single cell data.

Structured branching processes allows for the study of populations, where the lifecycle of each cell is governed by a given characteristic or trait, such as the internal concentration of proteins. The dependence on this characteristic of cellular mechanisms, like division or ageing, has been explored by Aline Marguet via the mathematical analysis of those processes. In collaboration with Charline Smadi (INRAE Grenoble), Aline Marguet investigated the long-time behavior of a parasite infection in a cell population. In this work, accepted for publication in *Stochastic Processes and their Applications* [15], the dynamics of the cell population is modelled using a structured branching process, where the cell cycle depends on the dynamics of the parasites contained in the cell. The results obtained focus on the asymptotic behaviour of the intracellular quantity of parasites. Based on criteria that depend on the comparison between the growth rate of the cell population and the parameters associated with the parasite dynamics, containment or explosion of the infection is established. The strategy of proof relies on the study of auxiliary processes that describe the level of infection of a typical cell in the population, using coupling techniques.

The fate of the infection appears to be very sensitive to the law of parasite sharing between the two daughter cells as they divide. In particular, the effect of various sharing strategies in the case of a constant division rate has been considered in a follow-up work. A perfect symmetric sharing of the parasites between the two daughter cells has been proven to be the worst strategy for the survival of the cell population. Stochastic and deterministic strategies have also been compared, highlighting that variability favors survival. This paper is under revision for *Journal of Mathematical Biology* [25].

Spinal processes and many-to-one formulas have proved very useful for the study of complex structured branching processes, as they allow to reduce the problem to the study of a simpler lineage process. In the context of the project AnaComBa, for the study of microbial communities, such tools appear to be needed for structured branching processes with interactions. In a recently submitted paper [26], Charles Medous developed a spinal construction and established a Girsanov-type result for branching processes describing structured, interacting populations in continuous time, where the dynamics of each individual can be influenced by the entire population. He also derived a modified continuous-time version of the Kesten-Stigum theorem that incorporates interactions, and proposed an alternative simulation approach for stochastic size-dependent populations using appropriate spine constructions.

The study of the asymptotic behavior of general semigroups is important for several aspects of branching processes, especially to prove the efficiency of statistical procedures. In this context, Claudia Fonte Sanchez, in collaboration with Pierre Gabriel (Université de Tours) et Stéphane Mischler (Université Paris-Dauphine) revisited the Krein-Rutman theory for semigroups of positive operators and provided some very general, efficient and practical results with constructive estimates on the existence of a solution to the first eigentriplet problem, the geometry of the principal eigenvalue problem, and the asymptotic stability of the first eigenvector with possible constructive rate of convergence [24].

9 Partnerships and cooperations

9.1 International initiatives

9.1.1 Associate Teams in the framework of an Inria International Lab or in the framework of an Inria International Program

GERM

Participants: A. Belcour, I. Cancino-Aguirre, H. de Jong, D. Ropers.

Title: Growth-rate control in mycobacteria: Computational exploration of metabolic strategies

Partner Institution(s) • Francis Crick Institute (United Kingdom)

Date/Duration: 2022-2024

Additionnal info/keywords: Numerous *Mycobacterium* species pose serious threats to human and animal health. Genome-scale mathematical models of *Mycobacterium* metabolism are promising avenues to uncover bottlenecks explaining the growth-rate variability and pathogenicity observed across the genus. We employ these models to integrate and analyze diverse types of experimental data, including measurements of doubling times and metabolite concentrations. The results will allow us to formulate hypotheses on the molecular mechanisms responsible for growth-rate variability and pathogenicity observed across mycobacteria. The hypotheses will be tested by targeted experiments.

9.1.2 Informal international partners

H. de Jong and D. Ropers collaborate with T. Gedeon, former invited researcher in our former team IBIS, on research allocation strategies in microorganisms. The collaboration has already resulted in a paper published this year in *eLife* [14].

9.1.3 Visits to international teams

Research stays abroad

I. Cancino Aguirre

Visited institution: Francis Crick Institute

Country: United Kingdom

Dates: 20/08/2023 - 23/09/2023

Context of the visit: visit to the Carvalho's laboratory in the context of the associate-team GERM

Mobility program/type of mobility: research stay

9.2 European initiatives

9.2.1 Horizon Europe

Project name	HyLife: Optimal control of microbial cells by natural and synthetic strategies
Coordinator	N. Dopffel (NORCE, Norway)
MICROCOSME participants	A. Belcour, H. de Jong, D. Ropers
Туре	Clean Energy Transition Co-funded Partnership (2023-2026)
Web page	Link to project description

5.5 National initiatives	·
Project name	MAXIMIC: Optimal control of microbial cells by natural and synthetic strategies
Coordinator	H. de Jong
MICROCOSME participants	E. Cinquemani, T. Clavier, J. Geiselmann, H. de Jong, A. Pavlou, D. Ropers
Туре	ANR project (2017-2023)
Web page	Link to project description
Project name	RIBECO (RIBonucleotide ECOnomy): Engineering RNA life cycle to optimize economy
	of microbial energy
Coordinator	M. Cocaign-Bousquet
MICROCOSME participants	E. Cinquemani, M. Cocaign-Bousquet, D. Ropers
Туре	ANR project (2018-2023)
Web page	Link to project description
Project name	Ctrl-AB : Optimization and control of the productivity of an algal-bacterial consortium
Coordinator	JL. Gouzé
MICROCOSME participants	R. Asswad, S. Arias, E. Boucher, E. Cinquemani, Th. Clavier, H. de Jong, J. Geiselmann,
	L. Léau-Mercier, A. Marguet, M. Sangster
Туре	ANR project (2020-2025)
Project name	PlugNBio: A plug-and-play platform for reproducible microbial culture control exper-
	iments
Coordinator	E. Cinquemani
MICROCOSME participants	S. Arias, E. Boucher, E. Cinquemani, J. Geiselmann, L. Léau-Mercier
Туре	Inria ADT (2022-2024)

9.3 National initiatives

The following two projects	s have just been accepted and will start in spring 2024.
Project name	ARBOREAL: Branching resource allocation processes for the analysis and inference of
	phenotypic growth variability
Coordinator	A. Marguet
MICROCOSME participants	E. Cinquemani, J. Geiselmann, H. de Jong, A. Marguet
Туре	ANR project (2024-2029)
Web page	
Project name	RECOM: Competition of RNAs for RNase E, a mechanism regulating their degradation
	and the energy and carbon metabolism in the cell
Coordinator	M. Cocaign-Bousquet
MICROCOSME participants	E. Cinquemani, M. Cocaign-Bousquet, D. Ropers
Туре	ANR project (2023-2027)
Web page	

In addition to the above projects, A. Marguet contributes to the ANR JCJC NOLO of Bertrand Cloez (INRAE Montpellier) on non-local branching processes.

9.4 Regional initiatives

Project name	ATLAS: Analysis of brain energy metabolism in the context of Parkinson's disease
Coordinator	F. Fauvelle (Grenoble Institute of Neurosciences)
MICROCOSME participants	D. Ropers
Туре	IXXI/BioSyl project (2022 – 2024)
Web page	Link to project description
Project name	AnaComBa: Analyse de Communautés Bactériennes : modélisation stochastique
Coordinator	A.Marguet & L. Coquille
MICROCOSME participants	E. Cinquemani, C. Fonte-Sanchez, A.Marguet, C.Medous
Туре	Equipe-Action du LABEX Persyval (2021 – 2024)

10 Dissemination

Participants: R. Asswad, I. Cancino Aguirre, E. Cinquemani, Th. Clavier, M. Cocaign-Bousquet, H. de Jong, J. Geiselmann, A. Marguet, Ch. Medous, D. Ropers.

10.1 Promoting scientific activities

10.1.1 Scientific events: organisation

Member of organizing committees

MICROCOSME members	Conference, workshop, school	Date
Ignacia Cancino Aguirre	Inria PhD seminar, Montbonnot	2023
Hidde de Jong	Summer school on Economic Principles in Cell	Jul 2023
	Physiology, Paris	
A. Marguet	Conférence du GDR Branchement, Toulouse	Nov 2023
A. Marguet	GDT Math-Bio, Lyon-Grenoble	2023

10.1.2 Scientific events: selection

Chair of conference program committees

MICROCOSME member	Conference, workshop, school	Role
Eugenio Cinquemani	European Control Conference (ECC 2023,	Associate editor
	ECC2024)	
Eugenio Cinquemani	Special Issue of the 19th International Confer-	Supplement editor
	ence on Computational Methods in Systems	(with Loïc Paulevé)
	Biology. BMC Bioinformatics Supplements,	
	24(1) [<mark>20</mark>]	

Member of conference program committees

MICROCOSME member	Conference, workshop, program
Eugenio Cinquemani	ECC 2023

10.1.3 Journal

Member of editorial boards

MICROCOSME member	Journal
Hidde de Jong	Journal of Mathematical Biology
Hidde de Jong	Biosystems (reviews editor)
Johannes Geiselmann	Frontiers in Microbiology (review editor)

10.1.4 Invited talks and seminars

Ignacia Cancino Aguirre

Title	Event and location	Date
Analysis of mycobacterial metabolic variability	Advanced School on Quantitative Principles in Mi-	Oct 2023
using genome-scale metabolic models	crobial Physiology: from Single Cells to Cell Com-	
	munities, ICTP Trieste, Italy	

Eugenio Cinquemani

23						
Thibault Clavier						
3						

Hidde de Jong

Title	Event and location	Date
Enhanced production of heterologous proteins	Invited talk at summer school Design and Control	Sep 2023
in synthetic microbial consortia	of Microbial Communities, Leuven, Belgium	
Modelling integrated networks of metabolism	Blackboard session at summer school Design and	Sep 2023
and gene expression	Control of Microbial Communities, Leuven, Bel-	
	gium	

Aline Marguet

Title	Event and location	Date
Spread of parasites affecting death and division	Informs Applied Probability Society Conference	Jun 2023
rates in a cell population	2023, Nancy, France	
Parasite infection in a cell population	"Biology meets math: building a better under-	Sep 2023
	standing of host-parasite dynamics in the wild",	
	Montpellier	
Modélisation de la prolifération de parasites	Journées Math-Bio-Santé 2023, Marne-la-Vallée,	Nov 2023
dans une population de cellules	France	
Parasite infection in a cell population	Workshop EveREvol, Grenoble, France	Dec 2023

Charles Medous

Title	Event and location	Date		
Epine pour des populations branchantes avec	Ecole d'été de la chaire MMB, Aussois, France	Jun 2023		
interactions et application à un processus de				
Yule				
Spinal constructions for continuous-space	Journées Jeunes Probabilistes et Statisticiens,	Oct 2023		
branching processes	Oléron, France			
Mathematical modeling of interacting com-	Invited talk at Séminaire de l'unité Evolution, Eco-	Dec 2023		
munities	logie et Paléontologie, Lille, France			
Construction d'épines pour des populations	Invited talk at Journée du Groupe de travail Math-	Dec 2023		
stochastiques d'individus en interactions	Bio Sud-Est, Lyon			

Delphine Ropers

Title	Event and location	Date
A short introduction to bioinformatics	Invited talk at Séminaire du département	Jan 2023
	d'informatique de l'ENS Lyon, Le Pleynet, France	
Mathematical modelling of energy metabolism	Invited talk, Grenoble Institute of Neurosciences,	Jan 2023
	Grenoble, France	
Doing a PhD, good practice and pitfalls to	Matinée des doctorants, Centre Inria de	Oct 2023
avoid	l'Université Grenoble Alpes	

10.1.5 Scientific evaluation and expertise

MICROCOSME member	Organism	Role
Johannes Geiselmann	UMR5240 CNRS-UCBL-INSA-	Member scientific council
	BayerCropScience	
Hidde de Jong	Microbiology and Food Chain	Member scientific council
	Department, INRAE	
Hidde de Jong	Univ Grenoble Alpes	Member scientific council of
		Pôle MSTIC
Hidde de Jong	Univ Grenoble Alpes	Member of Vice-Présidence
		Recherche et Innovation élar-
		gie
Hidde de Jong	Univ Grenoble Alpes	Member of Collège des Ecoles
		Doctorales
Hidde de Jong	Univ Grenoble Alpes	Member advisory board of
		LabEX PERSYVAL 3
Delphine Ropers	National Science Centre, Po-	Member of Expert Panel LS2
	land	

MICROCOSME member	Committee	Role
Ignacia Cancino Aguirre	Inria - Univ. Grenoble Alpes	Member Comité du centre
Eugenio Cinquemani	Inria - Univ. Grenoble Alpes	Member Comité des Emplois
		Scientifiques (CES)
Eugenio Cinquemani	Inria - Univ. Grenoble Alpes	Member Comité des Util-
		isateurs des Moyens Inform-
		atiques (CUMI)
Eugenio Cinquemani	Inria - Univ. Grenoble Alpes	Member Comité Développe-
		ment Technologique (CDT)
Hidde de Jong	Inria - Univ Grenoble Alpes	Member Direction
Hidde de Jong	Inria - Univ Grenoble Alpes	President Comité des Equipes
		Projets (CEP)
Hidde de Jong	Inria - Univ Grenoble Alpes	Member Comité des Emplois
		Scientifiques (CES)
Hidde de Jong	Inria - Univ Grenoble Alpes	Member Comité Développe-
		ment Technologique (CDT)
Hidde de Jong	Inria - Univ Grenoble Alpes	Member Comité des Etudes
-		Doctorales
Hidde de Jong	Inria - Univ. Grenoble Alpes	President scientific council
	-	(COS)
Hidde de Jong	Inria	Member Commission
		d'évaluation (CE)
Aline Marguet	Inria - Univ. Grenoble Alpes	Member Comité du centre
Aline Marguet	Inria - Univ. Grenoble Alpes	Member Comité des études
Ŭ	-	doctorales
Delphine Ropers	Inria - Univ. Grenoble Alpes	Référente chercheurs

10.1.6 Research administration

10.1.7 Recruitment committees

MICROCOSME mem-	Organism	Recruitment
ber		
Hidde de Jong	Inria national	CRHC (jury de promotion)
Hidde de Jong	Inria	DR2 (jury d'admissibilité)
Hidde de Jong	Inria - Univ Grenoble Alpes	ISFP (jury d'admission)
Delphine Ropers	Inria - Univ Grenoble Alpes	CRCN/IFSP (jury d'admissibilité)
Delphine Ropers	INSA Lyon	Selection committee Professor
Delphine Ropers	Université Toulouse III	Selection committee Professor
Delphine Ropers	Inria - Université Côte d'Azur	CRCN/IFSP 2024 (Présidente du jury
		d'admissibilité)

10.2 Teaching - Supervision - Juries

10.2.1 Teaching

D. Ropers received the title of Full Professor ("Professeur attaché") at Univ Grenoble Alpes for 3 years (2023 - 2026) in recognition of her teaching activity.

J. Geiselmann is full professor at Univ Grenoble Alpes. He therefore has a full teaching service (at least 192 hours per year) and administrative duties related to the organization and evaluation of the university course programs on all levels.

The following people have also contributed to courses last year.

Rand Asswad

- Practicals: Introduction to applied mathematics image processing, L1, Computer Science (18 h)
- Course and practicals: Introduction to scientific programming, L1, Computer Science (24 h)

Ignacia Cancino Aguirre

- Practicals: Cellular biology, L2, Life Sciences, Univ Grenoble Alpes (10 h)
- Practicals: Biotechnology of membrane and cell systems, M1, TD, Univ Grenoble Alpes (10 h)

Eugenio Cinquemani

- Course: Statistics for systems biology, M1, Master AIRE (Interdisciplinary Approaches in Research and Education)/Learning planet institute, Université Paris Cité (20 h, also in charge of 20 h of practicals)
- Course: Modelling and identification of metabolic networks, M1, Phelma, INP Grenoble (4 h)

Hidde de Jong

• Course and practicals: Modeling and simulation of gene regulatory networks, M2, BIM, INSA de Lyon (25 h)

Aline Marguet

• Practicals: Biostatistics, M2, Univ Grenoble Alpes (27 h)

Charles Medous

• Practicals: Introduction to applied mathematics - image processing, L1, Computer Science (36 hours)

Delphine Ropers

- Course and practicals: Modelling in systems biology, M1, Phelma, INP Grenoble (16 h)
- Course and practicals: Cell systems biology and modelling cell functions, M1, Master ingéniérie de la santé, Univ Grenoble Alpes (24 h)
- Course: Modelling and simulation of genetic regulatory networks, M2, INSA de Toulouse (4 h)
- Course: Metabolic modelling with omics data, M2, IA4 Health International master course, Univ Grenoble Alpes (6 h)

10.2.2 Supervision

- PhD in progress: **Rand Asswad**, Development of control strategies for synthetic microbial consortia. Supervisors: Eugenio Cinquemani and Jean-Luc Gouzé (Inria Univ Côte d'Azur)
- PhD in progress: **Ignacia Cancino Aguirre**, Computational analysis of metabolic strategies in pathogenic bacteria. Supervisors: Delphine Ropers and Hidde de Jong
- PhD in progress: Thibault Clavier Genetic growth control to maximize the bioproduction in *E. coli*. Supervisors: Johannes Geiselmann and Hidde de Jong
- PhD in progress: Charles Medous, Analysis of bacterial communities: stochastic modelling. Supervisors: Loren Coquille (Institut Fourier, Grenoble), Aline Marguet, Charline Smadi (Inrae Grenoble)
- PhD in progress: **Emrys Reginato**, Development, analysis, and inference of stochastic models of gene expression in growing cell populations. Supervisors: Eugenio Cinquemani and Aline Marguet
- PhD completed: **Maaike Sangster**, Development, characterization and control of *E. coli* communities on an automated experimental platform. Supervisors: Eugenio Cinquemani and Johannes Geiselmann

10.2.3 Juries

PhD thesis committees

MICROCOSME member	Role	PhD student	University	Date
Eugenio Cinquemani	Maaike Sang-	Co-directeur	Univ Grenoble Alpes	May 2023
	ster			
Eugenio Cinquemani	Marielle Péré	Rapporteur	Univ Côte d'Azur	Jul 2023
Hidde de Jong	Rapporteur	Leo Diaz	Univ Melbourne, Australia	Jul 2023
Johannes Geiselmann	Examinateur	Clément Caffaratti	Univ Grenoble Alpes	Jan 2023
Johannes Geiselmann	Rapporteur	Dimitrije Milunov	Univ Paris Cité	Feb 2023
Johannes Geiselmann	Examinateur	Sara Badawi	Univ Grenoble Alpes	Mar 2023
Johannes Geiselmann	Directeur	Maaike Sangster	Univ Grenoble Alpes	May 2023
Johannes Geiselmann	Rapporteur	Lexuan Liu	Sorbonne Université	Sept 2023
Johannes Geiselmann	Examinateur	Victor Simon	Univ Grenoble Alpes	Oct 2023
Johannes Geiselmann	Examinateur	Agate Nidriche	Univ Grenoble Alpes	Dec 2023
Johannes Geiselmann	Rapporteur	Yuliia Shymko	Univ Paris-Saclay	Dec 2023
Johannes Geiselmann	Examinateur	Clémence Dupont	Univ Grenoble Alpes	Dec 2023
		Thibert		
Delphine Ropers	Rapporteur	Maxime Mahout	Univ Paris-Saclay	Nov 2023
Delphine Ropers	Rapporteur	Matteo Bouvier	ENS Lyon	Dec 2023

Habilitation (HDR) committees

MICROCOSME member	Role	HDR candidate	University		Date
Eugenio Cinquemani	Paolo Ballarini	Rapporteur	CentraleSupélec,	Université	Jun 2023
			Paris-Saclay		

PhD advisory committees

MICROCOSME mem-	PhD student	University
ber		
Eugenio Cinquemani	Marielle Peré	Univ Côte d'Azur
Johannes Geiselmann	Clément Caffaratti	Univ Grenoble Alpes
Delphine Ropers	Paul Ahavi	Univ Paris Saclay

10.2.4 Teaching administration

- Eugenio Cinquemani organizes a module on statistics in systems biology at Learning planet institute, Université Paris Cité.
- Delphine Ropers organizes a module on the mathematical modelling of biological systems at PHELMA, INP Grenoble.
- Hidde de Jong organizes a module on the modelling of genetic and metabolic networks at INSA de Lyon.

10.3 Popularization

10.3.1 Interventions

Charles Medous

	Title	Event and location	Date
	Mathematical games for children from	Club maths "Les maths Autrement", Institut	Organisation
	primary (CE2) to high school	Fourier, Univ Grenoble Alpes	and animation
			of 2 sessions of
			2 hours/month
Alin	ne Marguet		,
	Title	Event and location	Date
	Modélisation mathématique des popu	Invited talk at the "córómonio do remiso	May 2022

Title	Event and location	Date
Modélisation mathématique des popu-	Invited talk at the "cérémonie de remise	May 2023
lations de cellules	de prix des Olympiades de Mathématiques",	
	Académie de Grenoble	
Modélisation mathématique des popu-	Seminar to high school students (2de), Fête de	
lations de cellules	la Science, Montbonnot	

11 Scientific production

11.1 Major publications

- V. Baldazzi, D. Ropers, J.-L. Gouzé, T. Gedeon and H. de Jong. 'Resource allocation accounts for the large variability of rate-yield phenotypes across bacterial strains'. In: *eLife* 12 (31st May 2023), pp. 1–29. DOI: 10.7554/eLife.79815. URL: https://hal.inrae.fr/hal-04145943.
- [2] E. Cinquemani. 'Stochastic reaction networks with input processes: Analysis and application to gene expression inference'. In: *Automatica* 101 (2019), pp. 150–156. DOI: 10.1016/j.automatica .2018.11.047. URL: https://hal.inria.fr/hal-01925923.
- [3] E. Cinquemani, V. Laroute, M. Bousquet, H. De Jong and D. Ropers. 'Estimation of time-varying growth, uptake and excretion rates from dynamic metabolomics data'. In: *Bioinformatics* 33.14 (2017), pp. i301-i310. DOI: 10.1093/bioinformatics/btx250. URL: https://hal.archives-o uvertes.fr/hal-01607919.
- [4] T. Etienne, M. Cocaign-Bousquet and D. Ropers. 'Competitive effects in bacterial mRNA decay'. In: *Journal of Theoretical Biology* 504 (Nov. 2020). DOI: 10.1016/j.jtbi.2020.110333. URL: https://hal.inria.fr/hal-02967513.
- [5] N. Giordano, F. Mairet, J.-L. Gouzé, J. Geiselmann and H. De Jong. 'Dynamical allocation of cellular resources as an optimal control problem: Novel insights into microbial growth strategies'. In: *PLoS Computational Biology* 12.3 (9th Mar. 2016), e1004802. DOI: 10.1371/journal.pcbi.1004802. URL: https://hal.inria.fr/hal-01332394.
- [6] M. Hoffmann and A. Marguet. 'Statistical estimation in a randomly structured branching population'. In: Stochastic Processes and their Applications 129.12 (2019), pp. 5236–5277. DOI: 10.1016/j .spa.2019.02.015. URL: https://hal.archives-ouvertes.fr/hal-01662203.
- [7] J. Izard, C. Gomez-Balderas, D. Ropers, S. Lacour, X. Song, Y. Yang, A. B. Lindner, J. Geiselmann and H. De Jong. 'A synthetic growth switch based on controlled expression of RNA polymerase'. In: *Molecular Systems Biology* 11.11 (23rd Nov. 2015), p. 840. URL: https://hal.inria.fr/hal-012 47993.
- [8] A. Llamosi, A. Gonzalez, C. Versari, E. Cinquemani, G. Ferrari-Trecate, P. Hersen and G. Batt. 'What population reveals about individual cell identity: Single-cell parameter estimation of models of gene expression in yeast'. In: *PLoS Computational Biology* 12.2 (9th Feb. 2016), e1004706. DOI: 10.1371/journal.pcbi.1004706. URL: https://hal.inria.fr/hal-01248298.
- [9] A. Marguet, M. Lavielle and E. Cinquemani. 'Inheritance and variability of kinetic gene expression parameters in microbial cells: modeling and inference from lineage tree data'. In: *Bioinformatics* 35.14 (2019), pp. i586–i595. DOI: 10.1093/bioinformatics/btz378. URL: https://hal.archi ves-ouvertes.fr/hal-02317115.
- [10] M. Mauri, J.-L. Gouzé, H. De Jong and E. Cinquemani. 'Enhanced production of heterologous proteins by a synthetic microbial community: Conditions and trade-offs'. In: *PLoS Computational Biology* 16.4 (2020), e1007795. DOI: 10.1371/journal.pcbi.1007795. URL: https://hal.sorb onne-universite.fr/hal-02640446.
- [11] M. Morin, D. Ropers, E. Cinquemani, J.-C. Portais, B. Enjalbert and M. Cocaign-Bousquet. 'The Csr System Regulates Escherichia coli Fitness by Controlling Glycogen Accumulation and Energy Levels'. In: *mBio* 8.5 (31st Oct. 2017), pp. 1–14. DOI: 10.1128/mBio.01628-17. URL: https://hal .inria.fr/hal-01672038.
- [12] M. Morin, D. Ropers, F. Letisse, S. Laguerre, J.-C. Portais, M. Cocaign-Bousquet and B. Enjalbert. 'The post-transcriptional regulatory system CSR controls the balance of metabolic pools in upper glycolysis of Escherichia coli'. In: *Molecular Microbiology* 100.4 (May 2016), pp. 686–700. DOI: 10.1111/mmi.13343. URL: https://hal.archives-ouvertes.fr/hal-02147255.
- [13] S. Pinhal, D. Ropers, J. Geiselmann and H. De Jong. 'Acetate metabolism and the inhibition of bacterial growth by acetate'. In: *Journal of Bacteriology* 201.13 (1st July 2019), pp. 147–166. DOI: 10.1128/JB.00147-19. URL: https://hal.inria.fr/hal-02195459.

11.2 Publications of the year

International journals

- [14] V. Baldazzi, D. Ropers, J.-L. Gouzé, T. Gedeon and H. de Jong. 'Resource allocation accounts for the large variability of rate-yield phenotypes across bacterial strains'. In: *eLife* 12 (31st May 2023), pp. 1–29. DOI: 10.7554/eLife.79815. URL: https://hal.inrae.fr/hal-04145943.
- [15] A. Marguet and C. Smadi. 'Spread of parasites affecting death and division rates in a cell population'. In: *Stochastic Processes and their Applications* 168 (Feb. 2024), p. 104262. DOI: 10.1016/j.spa.20 23.104262. URL: https://hal.science/hal-03854347.
- [16] C. Martinez, E. Cinquemani, H. de Jong and J.-L. Gouzé. 'Optimal protein production by a synthetic microbial consortium: Coexistence, distribution of labor, and syntrophy'. In: *Journal of Mathematical Biology* 87 (2023), pp. 1–37. DOI: 10.1007/s00285-023-01935-3. URL: https://inria.hal .science/hal-03525249.

Invited conferences

[17] V. Baldazzi, D. Ropers, J.-L. Gouzé, T. Gedeon and H. de Jong. 'Resource allocation strategies behind rate-yield phenotypes in E.coli'. In: 2023 - Workshop on Advanced School on Quantitative Principles in Microbial Physiology: from Single Cells to Cell Communities. Trieste, Italy, 31st July 2023, p. 1. URL: https://hal.inrae.fr/hal-04216644.

Scientific book chapters

- [18] O. Golan, H. Hindley, H. de Jong, M. Köbis, E. Pascual Garcia and A. Weiße. 'Models of growing cells'. In: *Economic Principles in Cell Biology*. Zenodo, 2023, pp. 117–129. DOI: 10.5281/zenodo.8 156979. URL: https://inria.hal.science/hal-04383889.
- [19] H. de Jong, D. Giannari, D. A. Oyarzún, S. Waldherr and A. G. Yabo. 'Optimal cell behavior in time'. In: *Economic Principles in Cell Biology*. Zenodo, 2023. DOI: 10.5281/zenodo.8157066. URL: https://inria.hal.science/hal-04383880.

Edition (books, proceedings, special issue of a journal)

[20] Special Issue of the 19th International Conference on Computational Methods in Systems Biology. BMC Bioinformatics Supplements 24.1 (23rd May 2023). URL: https://inria.hal.science/ha 1-04372213.

Doctoral dissertations and habilitation theses

[21] M. F. Sangster. 'Development, characterization and control of E. coli communities on an automated experimental platform'. Université Grenoble Alpes, 11th May 2023. URL: https://inria.hal.science/tel-04380648.

Reports & preprints

- [22] F. Blanqui, A. Canteaut, H. de Jong, S. Imperiale, N. Mitton, G. Pallez, X. Pennec, X. Rival and B. Thirion. *Recommandations sur les « éditeurs de la zone grise »*. Inria, 25th Jan. 2023, pp. 1–3. URL: https://inria.hal.science/hal-04001505.
- [23] F. Blanqui, A. Canteaut, H. D. Jong, S. Imperiale, N. Mitton, G. Pallez, X. Pennec, X. Rival and B. Thirion. Recommendations on "Grey-Zone Publishers": Recommendations from the Inria Evaluation Committee, translated from h t t p s: //hal.inria.fr/hal-04001505.Inria, 25th Jan. 2023, pp. 1–3. URL: https://inria.hal.science/hal-04201298.
- [24] C. Fonte Sánchez, P. Gabriel and S. Mischler. *On the Krein-Rutman theorem and beyond*. 10th Jan. 2024. URL: https://hal.science/hal-04093201.

- [25] A. Marguet and C. Smadi. *Parasite infection in a cell population: role of the partitioning kernel.* 20th Dec. 2023. URL: https://hal.science/hal-04095455.
- [26] C. Medous. *Spinal constructions for continuous type-space branching processes with interactions.* 9th Aug. 2023. URL: https://hal.science/hal-04179190.

11.3 Cited publications

- [27] D. Ropers, Y. Couté, L. Faure, S. Ferré, D. Labourdette, A. Shabani, L. Trouilh, P. Vasseur, G. Corre, M. Ferro, M.-A. Teste, J. Geiselmann and H. de Jong. 'Multiomics Study of Bacterial Growth Arrest in a Synthetic Biology Application'. In: ACS Synthetic Biology 10.11 (Nov. 2021), pp. 2910–2926. DOI: 10.1021/acssynbio.1c00115. URL: https://hal.inria.fr/hal-03516727.
- [28] C. Roux, T. Etienne, E. Hajnsdorf, D. Ropers, A. J. Carpousis, M. Cocaign-Bousquet and L. Girbal.
 'The essential role of mRNA degradation in understanding and engineering E. coli metabolism'.
 In: *Biotechnology Advances* (2022), pp. 1–13. DOI: 10.1016/j.biotechadv.2021.107805. URL: https://hal.science/hal-03325744.