## **RESEARCH CENTRE**

Inria Centre at the University of Bordeaux

IN PARTNERSHIP WITH: Université de Bordeaux, CNRS

## 2023 ACTIVITY REPORT

# Project-Team POTIOC

# Novel Multimodal Interactions for a Stimulating User Experience

IN COLLABORATION WITH: Laboratoire Bordelais de Recherche en Informatique (LaBRI)

DOMAIN Perception, Cognition and Interaction

THEME Interaction and visualization



## Contents

Project-Team POTIOC 1					
1	Team members, visitors, external collaborators				
2	Overall objectives				
3	Research program				
	Application domains         4.1       Education         4.2       Art         4.3       Entertainment         4.4       Well-being	<b>5</b> 5 5 5 5			
5	Social and environmental responsibility5.15.1Mental Health and accessibility .5.2Augmented reality for environmental challenges .5.3Humanitarian information visualization .5.4Gender Equality .	<b>5</b> 5 6 6 6			
6	Highlights of the year         6.1 Awards	<b>6</b> 6			
7	New software, platforms, open data         7.1       New software         7.1.1       SHIRE         7.2       New platforms         7.2.1       OpenVIBE         7.3       Open data	6 6 7 7 8			
8	<ul> <li>8.1 Practical work in quantum physics</li></ul>	<b>8</b> 8 9 10			
	<ul> <li>8.5 Position paper: An Interdisciplinary Approach to Designing and Evaluating Data-Driven Interactive Experiences for Sustainable Decision-Making</li> <li>8.6 Exploring how to support Inuits in learning of RADAR imagery color scales data for sea ice safety</li> <li>8.7 Simulation of schizophrenia in AR</li> <li>8.8 Use of Space in Immersive Analytics</li> <li>8.9 Immersive and Collaborative Practical Activities for Education</li> <li>8.10 AD</li> </ul>	11 12			
	<ul> <li>8.10 ARwavs (updated 2023)</li> <li>8.11 Handling Non-Visible Referents in Situated Visualizations</li> <li>8.12 Designing Resource Allocation Tools to Promote Fair Allocation: Do Visualization and Information Framing Matter?</li> <li>8.13 Decoupling Judgment and Decision Making: A Tale of Two Tails</li> <li>8.14 Zooids (book section)</li> </ul>	13 14 14 15 15			
	<ul> <li>8.15 Small Data – Visualizing Simple Datasets for Communication and Decision Making (HDR)</li> <li>8.16 Impact of the baseline temporal selection on the ERD/ERS analysis for Motor Imagery-based BCI.</li> </ul>	16 16			
	<ul> <li>8.17 Long-term kinesthetic motor imagery practice with a BCI: Impacts on user experience, motor cortex oscillations and BCI performances.</li> <li>8.18 Detection of Motor Cerebral Activity During General Anesthesia</li> </ul>	17 18			

	8.18.1 Detection of Motor Cerebral Activity After Median Nerve Stimulation During General	
	Anesthesia (STIM-MOTANA): Protocol for a Prospective Interventional Study	19
	8.18.2 Detection of Cerebral Electroencephalographic Patterns After Median Nerve Stimu-	
	lation During Propofol-Induced General Anesthesia : a Prospective Interventional	
	Cohort Study	19
	8.19 Improving motor imagery detection with a BCI based on somesthetic non invasive stimula-	
		19
	8.20 DUPE MIBCI: database with user's profile and EEG signals for motor imagery brain com-	
	puter interface research:	20
	8.21 Towards curating personalized art exhibitions in Virtual Reality with multimodal Electroenceph	halography-
	based Brain-Computer-Interfaces:	
	8.22 Independent linear discriminant analysis: The first step in including covariates in EEG	
	classification	21
	8.23 Riemannian ElectroCardioGraphic signal classification	22
	8.24 Novel SPD matrix representations considering cross-frequency coupling for EEG classifica-	
	tion using Riemannian geometry	22
	8.25 Modeling complex EEG data distribution on the Riemannian manifold toward outlier	
	detection and multimodal classification	23
		_0
9	Bilateral contracts and grants with industry	23
	9.1 Bilateral contracts with industry	23
10	) Partnerships and cooperations	24
	10.1 International research visitors	24
	10.1.1 Visits to international teams	
	10.2 European initiatives	
		25
	10.2.1 Horizon Europe         10.3 National initiatives	25
	10.2.1 Horizon Europe	25 26
11	10.2.1 Horizon Europe       10.3 National initiatives         10.3 National initiatives       10.3 National initiatives         10 Dissemination	25 26 <b>29</b>
11	10.2.1 Horizon Europe       10.3 National initiatives         10.3 National initiatives       10.1 Promoting scientific activities	25 26 <b>29</b> 29
11	10.2.1 Horizon Europe       10.3 National initiatives         10.3 National initiatives       10.3 National initiatives         1 Dissemination       11.1 Promoting scientific activities         11.1 Scientific events: organisation       11.1.1 Scientific events: organisation	25 26 <b>29</b> 29 29
11	10.2.1 Horizon Europe         10.3 National initiatives         10.3 National initiatives         10.5 Semination         11.1 Promoting scientific activities         11.1.1 Scientific events: organisation         11.1.2 Scientific events: selection	25 26 <b>29</b> 29 29 29
11	10.2.1 Horizon Europe         10.3 National initiatives         10.3 National initiatives         11.1 Promoting scientific activities         11.1.1 Scientific events: organisation         11.1.2 Scientific events: selection         11.1.3 Journal	25 26 <b>29</b> 29 29 29 30
11	10.2.1 Horizon Europe         10.3 National initiatives         10.3 National initiatives         11.1 Promoting scientific activities         11.1.1 Scientific events: organisation         11.1.2 Scientific events: selection         11.1.3 Journal         11.1.4 Invited talks	25 26 <b>29</b> 29 29 29 30 30
11	10.2.1 Horizon Europe         10.3 National initiatives         10.3 National initiatives         11.1 Promoting scientific activities         11.1 Promoting scientific events: organisation         11.1.1 Scientific events: selection         11.1.2 Scientific events: selection         11.1.3 Journal         11.1.4 Invited talks         11.1.5 Scientific expertise	25 26 <b>29</b> 29 29 29 30 30 31
11	10.2.1 Horizon Europe         10.3 National initiatives         10.3 National initiatives         10.5 Semination         11.1 Promoting scientific activities         11.1 Promoting scientific events: organisation         11.1.1 Scientific events: organisation         11.1.2 Scientific events: selection         11.1.3 Journal         11.1.4 Invited talks         11.1.5 Scientific expertise         11.1.6 Research administration	25 26 <b>29</b> 29 29 29 30 30 31 31
11	10.2.1 Horizon Europe         10.3 National initiatives         10.3 National initiatives         10.5 Semination         11.1 Promoting scientific activities         11.1.1 Scientific events: organisation         11.1.2 Scientific events: selection         11.1.3 Journal         11.1.4 Invited talks         11.1.5 Scientific expertise         11.1.6 Research administration         11.2 Teaching - Supervision - Juries	25 26 <b>29</b> 29 29 29 30 30 31 31 31 32
11	10.2.1 Horizon Europe         10.3 National initiatives         10.3 National initiatives         10.5 Semination         11.1 Promoting scientific activities         11.1 Promoting scientific events: organisation         11.1.1 Scientific events: organisation         11.1.2 Scientific events: selection         11.1.3 Journal         11.1.4 Invited talks         11.1.5 Scientific expertise         11.1.6 Research administration	25 26 <b>29</b> 29 29 29 30 30 31 31 31 32
11	10.2.1 Horizon Europe         10.3 National initiatives         10.3 National initiatives         10.5 Semination         11.1 Promoting scientific activities         11.1.1 Scientific events: organisation         11.1.2 Scientific events: selection         11.1.3 Journal         11.1.4 Invited talks         11.1.5 Scientific expertise         11.1.6 Research administration         11.2 Teaching - Supervision - Juries	25 26 29 29 30 30 31 31 32 32
11	10.2.1 Horizon Europe         10.3 National initiatives         10.3 National initiatives         11.1 Promoting scientific activities         11.1.1 Scientific events: organisation         11.1.2 Scientific events: selection         11.1.3 Journal         11.1.4 Invited talks         11.1.5 Scientific expertise         11.1.6 Research administration         11.2 Teaching - Supervision - Juries         11.2.1 Teaching	25 26 29 29 30 30 31 31 31 32 32 33
11	10.2.1 Horizon Europe         10.3 National initiatives         10.3 National initiatives         11.1 Promoting scientific activities         11.1 Promoting scientific events: organisation         11.1.1 Scientific events: organisation         11.1.2 Scientific events: selection         11.1.3 Journal         11.1.4 Invited talks         11.1.5 Scientific expertise         11.1.6 Research administration         11.2 Teaching - Supervision - Juries         11.2.1 Teaching         11.2.2 Supervision         11.2.3 Juries         11.3 Popularization	25 26 29 29 29 30 30 31 31 31 32 32 33 33 33 34
11	10.2.1 Horizon Europe         10.3 National initiatives         10.3 National initiatives         11.1 Promoting scientific activities         11.1 Promoting scientific events: organisation         11.1.1 Scientific events: organisation         11.1.2 Scientific events: selection         11.1.3 Journal         11.1.4 Invited talks         11.1.5 Scientific expertise         11.1.6 Research administration         11.2 Teaching - Supervision - Juries         11.2.1 Teaching         11.2.3 Juries	25 26 29 29 29 30 30 31 31 31 32 32 33 33 33 34
11	10.2.1 Horizon Europe         10.3 National initiatives         10.3 National initiatives         11.1 Promoting scientific activities         11.1 Promoting scientific events: organisation         11.1.1 Scientific events: organisation         11.1.2 Scientific events: selection         11.1.3 Journal         11.1.4 Invited talks         11.1.5 Scientific expertise         11.1.6 Research administration         11.2 Teaching - Supervision - Juries         11.2.1 Teaching         11.2.2 Supervision         11.2.3 Juries         11.3 Popularization	25 26 29 29 29 30 30 31 31 31 32 32 33 33 34 34
11	10.2.1 Horizon Europe         10.3 National initiatives         10.3 National initiatives         11.1 Promoting scientific activities         11.1 Promoting scientific events: organisation         11.1.1 Scientific events: organisation         11.1.2 Scientific events: selection         11.1.3 Journal         11.1.4 Invited talks         11.1.5 Scientific expertise         11.1.6 Research administration         11.2 Teaching - Supervision - Juries         11.2.1 Teaching         11.2.2 Supervision         11.2.3 Juries         11.3 Popularization         11.3 Articles and contents	25 26 29 29 29 30 30 31 31 31 32 32 32 33 33 34 34 34
	10.2.1 Horizon Europe         10.3 National initiatives         10.3 National initiatives         11.1 Promoting scientific activities         11.1 Promoting scientific activities         11.1 Scientific events: organisation         11.1.2 Scientific events: selection         11.1.3 Journal         11.1.4 Invited talks         11.1.5 Scientific expertise         11.1.6 Research administration         11.2 Teaching - Supervision - Juries         11.2.1 Teaching         11.2.2 Supervision         11.2.3 Juries         11.3 Popularization         11.3.1 Articles and contents         11.3.3 Interventions	25 26 29 29 29 30 30 31 31 31 32 32 32 33 33 34 34 34
	10.2.1 Horizon Europe         10.3 National initiatives         10.3 National initiatives         11.1 Promoting scientific activities         11.1 Promoting scientific activities         11.1 Scientific events: organisation         11.1.2 Scientific events: selection         11.1.3 Journal         11.1.4 Invited talks         11.1.5 Scientific expertise         11.1.6 Research administration         11.2 Teaching         11.2.1 Teaching         11.2.2 Supervision - Juries         11.2.3 Juries         11.3 Popularization         11.3 Articles and contents         11.3.3 Interventions	25 26 29 29 30 30 31 31 31 32 32 33 33 33 34 34 34 34 34 34 34 34
	10.2.1 Horizon Europe         10.3 National initiatives         10.3 National initiatives         11.1 Promoting scientific activities         11.1 Promoting scientific activities         11.1 Scientific events: organisation         11.1.2 Scientific events: selection         11.1.3 Journal         11.1.4 Invited talks         11.1.5 Scientific expertise         11.1.6 Research administration         11.2 Teaching - Supervision - Juries         11.2.1 Teaching         11.2.2 Supervision         11.2.3 Juries         11.3 Popularization         11.3.1 Articles and contents         11.3.3 Interventions	25 26 29 29 29 30 30 31 31 31 32 32 33 33 34 34 34 34 34

## **Project-Team POTIOC**

Creation of the Project-Team: 2014 January 01

## Keywords

#### Computer sciences and digital sciences

- A3.2.2. Knowledge extraction, cleaning
- A3.4.1. Supervised learning
- A5.1.1. Engineering of interactive systems
- A5.1.2. Evaluation of interactive systems
- A5.1.4. Brain-computer interfaces, physiological computing
- A5.1.6. Tangible interfaces
- A5.1.7. Multimodal interfaces
- A5.1.8. 3D User Interfaces
- A5.2. Data visualization
- A5.6. Virtual reality, augmented reality
- A5.6.1. Virtual reality
- A5.6.2. Augmented reality
- A5.6.3. Avatar simulation and embodiment
- A5.6.4. Multisensory feedback and interfaces
- A5.9. Signal processing
- A5.9.2. Estimation, modeling
- A9.2. Machine learning
- A9.3. Signal analysis

#### Other research topics and application domains

- B1.2. Neuroscience and cognitive science
- B2.1. Well being
- B2.5.1. Sensorimotor disabilities
- B2.6.1. Brain imaging
- B3.1. Sustainable development
- B3.6. Ecology
- B9.1. Education
- B9.1.1. E-learning, MOOC
- B9.5.3. Physics
- B9.6.1. Psychology

## 1 Team members, visitors, external collaborators

### **Research Scientists**

- Martin Hachet [Team leader, INRIA, Senior Researcher, HDR]
- Pierre Dragicevic [INRIA, Researcher, HDR]
- Yvonne Jansen [CNRS, Researcher]
- Fabien Lotte [INRIA, Senior Researcher, HDR]
- Arnaud Prouzeau [INRIA, ISFP]
- Sebastien Rimbert [INRIA, ISFP]

#### **Faculty Member**

• Stephanie Cardoso [UNIV BORDEAUX MONTAI, Associate Professor Delegation, until Aug 2023]

#### **Post-Doctoral Fellows**

- Hessam Djavaherpour [UNIV BORDEAUX, Post-Doctoral Fellow]
- Claudia Krogmeier [INRIA, Post-Doctoral Fellow, from Feb 2023]

### **PhD Students**

- Come Annicchiarico [UDL]
- Ambre Assor [INRIA]
- Vincent Casamayou [UNIV BORDEAUX]
- Edwige Chauvergne [INRIA]
- Pauline Dreyer [INRIA, from Oct 2023]
- Aymeric Ferron [INRIA, from Mar 2023]
- Morgane Koval [INRIA]
- Juliette Le Meudec [INRIA, from Oct 2023]
- Valerie Marissens [INRIA, from Dec 2023]
- Maudeline Marlier [SNCF, CIFRE]
- Leana Petiot [INRIA, from Oct 2023]
- Clara Rigaud [SORBONNE UNIVERSITE, until Jun 2023]
- Emma Tison [UNIV BORDEAUX]
- David Trocellier [UNIV BORDEAUX]
- Marc Welter [INRIA]

### **Technical Staff**

- Axel Bouneau [INRIA, Engineer]
- Justin Dillmann [INRIA, Engineer]
- Pauline Dreyer [INRIA, Technician, until Sep 2023]

#### **Interns and Apprentices**

- Ines Audinet [INRIA, Intern, from Nov 2023]
- Jonathan Baum [INRIA, Intern, from Mar 2023 until Aug 2023]
- Loic Bechon [INRIA, Intern, from Mar 2023 until Jun 2023]
- Emilie Clement [INRIA, Intern, from Apr 2023 until Jul 2023]
- Aymeric Ferron [INRIA, Intern, until Jan 2023]
- Juliette Le Meudec [INRIA, Intern, from Mar 2023 until Aug 2023]
- Juliette Meunier [INRIA, Intern, from May 2023 until Aug 2023]
- Leana Petiot [INRIA, Intern, from Feb 2023 until Jun 2023]
- Juliette Ribes [UNIV BORDEAUX, Intern, from Jun 2023 until Jul 2023]
- Zachary Traylor [INRIA, Intern, until Jan 2023]

#### Administrative Assistant

Anne-Lise Pernel [INRIA, from Mar 2023]

## 2 Overall objectives

The standard human-computer interaction paradigm based on mice, keyboards, and 2D screens, has shown undeniable benefits in a number of fields. It perfectly matches the requirements of a wide number of interactive applications including text editing, web browsing, or professional 3D modeling. At the same time, this paradigm shows its limits in numerous situations. This is for example the case in the following activities: i) active learning educational approaches that require numerous physical and social interactions, ii) artistic performances where both a high degree of expressivity and a high level of immersion are expected, and iii) accessible applications targeted at users with special needs including people with sensori-motor and/or cognitive disabilities.

To overcome these limitations, Potioc investigates new forms of interaction that aim at pushing the frontiers of the current interactive systems. In particular, we are interested in approaches where we vary the level of *materiality* (i.e., with or without physical reality), both in the output and the input spaces. On the output side, we explore mixed-reality environments, from fully virtual environments to very physical ones, or between both using hybrid spaces. Similarly, on the input side, we study approaches going from brain activities, that require no physical actions of the user, to tangible interactions, which emphasize physical engagement. By varying the level of materiality, we adapt the interaction to the needs of the targeted users.

The main applicative domains targeted by Potioc are Education, Art, Entertainment and Well-being. For these domains, we design, develop, and evaluate new approaches that are mainly dedicated to non-expert users. In this context, we thus emphasize approaches that stimulate curiosity, engagement, and pleasure of use.

## **3** Research program

To achieve our overall objective, we follow two main research axes, plus one transverse axis, as illustrated in Figure 2.

In the first axis dedicated to **Interaction in Mixed-Reality spaces**, we explore interaction paradigms that encompass virtual and/or physical objects. We are notably interested in hybrid environments that co-locate virtual and physical spaces, and we also explore approaches that allow one to move from one space to the other.




Figure 1: *Tobe* combines tangible interaction, spatial augmented reality, and physiological computing. It allows users to feel and explore their inner states.

The second axis is dedicated to **Brain-Computer Interfaces (BCI)**, i.e., systems enabling user to interact by means of brain activity only. We target BCI systems that are reliable and accessible to a large number of people. To do so, we work on brain signal processing algorithms as well as on understanding and improving the way we train our users to control these BCIs.

Finally, in the **transverse** axis, we explore new approaches that involve both mixed-reality and neurophysiological signals. In particular, tangible and augmented objects allow us to explore interactive physical visualizations of human inner states. Physiological signals also enable us to better assess user interaction, and consequently, to refine the proposed interaction techniques and metaphors.

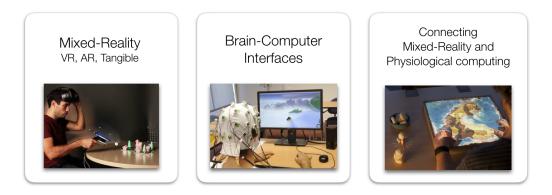


Figure 2: Main research axes of Potioc.

From a methodological point of view, for these three axes, we work at three different interconnected levels. The first level is centered on the human sensori-motor and cognitive abilities, as well as user strategies and preferences, for completing interaction tasks. We target, in a fundamental way, a better understanding of humans interacting with interactive systems. The second level is about the creation of interactive systems. This notably includes development of hardware and software components that will allow us to explore new input and output modalities, and to propose adapted interaction techniques. Finally, in a last higher level, we are interested in specific application domains. We want to contribute to the emergence of new applications and usages, with a societal impact.

## 4 Application domains

#### 4.1 Education

Education is at the core of the motivations of the Potioc group. Indeed, we are convinced that the approaches we investigate—which target motivation, curiosity, pleasure of use and high level of interactivity—may serve education purposes. To this end, we collaborate with experts in Educational Sciences and teachers for exploring new interactive systems that enhance learning processes. We are currently investigating the fields of astronomy, optics, and neurosciences. We have also worked with special education centres for the blind on accessible augmented reality prototypes. Currently, we collaborate with teachers to enhance collaborative work for K-12 pupils. In the future, we will continue exploring new interactive approaches dedicated to education, in various fields. Popularization of Science is also a key domain for Potioc. Focusing on this subject allows us to get inspiration for the development of new interactive approaches.

#### 4.2 Art

Art, which is strongly linked with emotions and user experiences, is also a target area for Potioc. We believe that the work conducted in Potioc may be beneficial for creation from the artist point of view, and it may open new interactive experiences from the audience point of view. As an example, we have worked with colleagues who are specialists in digital music, and with musicians. We have also worked with jugglers and we are currently working with a scenographer with the goal of enhancing interactivity of physical mockups and improve user experience.

#### 4.3 Entertainment

Similarly, entertainment is a domain where our work may have an impact. We notably explored BCI-based gaming and non-medical applications of BCI, as well as mobile Augmented Reality games. Once again, we believe that our approaches that merge the physical and the virtual world may enhance the user experience. Exploring such a domain will raise numerous scientific and technological questions.

#### 4.4 Well-being

Finally, well-being is a domain where the work of Potioc can have an impact. We have notably shown that spatial augmented reality and tangible interaction may favor mindfulness activities, which have been shown to be beneficial for well-being. More generally, we explore *introspectibles* objects, which are tangible and augmented objects that are connected to physiological signals and that foster introspection. We explore these directions for general public, including people with special needs.

## 5 Social and environmental responsibility

#### 5.1 Mental Health and accessibility

In collaboration with colleagues in neuropsychology (Antoinette Prouteau), we are exploring how augmented reality can help to better explain schizophrenia and fight against stigmatization. This project is directly linked to Emma Tison's PhD thesis and our Inria "Action exploratoire" LiveIt.

Previously, we have been interested in designing and developing tools that can be used by people suffering from physiological or cognitive disorders. In particular, we used the PapARt tool developed in the team to contribute making board games accessible for people suffering from visual impairment [58]. We also designed a MOOC player, called AIANA, in order to ease the access of people with cognitive disorders (attention, memory). See the dedicated page.

As part of our research on Brain-Computer Interfaces, we also worked with users with severe motor impairment (notably tetraplegic users or stroke patients) to restore or replace some of their lost functions, by designing BCI-based assistive technologies or motor rehabilitation approaches, see, e.g., [1].

## 5.2 Augmented reality for environmental challenges

In response to the big challenge of climate change, we are currently orienting our research towards approaches that may contribute to pro-environmental behaviors. To do so, we are framing research directions and building projects with the objective of putting our expertise in HCI, visualization, and mixed-reality to work for the reduction of human impact on the planet (see [45]). In 2023, we officially started the ANR Be-aware project dedicated to this subject with colleagues in environmental sciences (CIRED) and behavioral sciences (Lessac). See also ARwavs in 8.10.

## 5.3 Humanitarian information visualization

Members of the team are involved in research promoting humanitarian goals, such as studying how to design visualizations of humanitarian data in a way that promotes charitable donations to traveling migrants and other populations in need, or how to convey income inequalities in a way that makes people more likely to favor redistribution. Some of this research has been featured in a recent HDR dissertation (see Section 8.15), but more research is underway.

## 5.4 Gender Equality

Members of the team are involved in research on gender in academia, such as patterns of collaboration between men and women, and gender balance in organization and steering committees, and among award recipients (more in the 2022 RADAR report).

## 6 Highlights of the year

- Pierre Dragicevic defended his HDR.
- ERC "Proof of concept" grant SPEARS (Skill Performance Estimation from cARdiac Signals) accepted

### 6.1 Awards

- Yvonne Jansen received the bronze medal of CNRS.
- Fabien Lotte received the Nature Mentorship Award 2023 ("Mid-career" category)
- Fabien Lotte received the Lovelace-Babbage Award 2023 from the French academy of science in collaboration with the French Informatics Society

## 7 New software, platforms, open data

#### 7.1 New software

#### 7.1.1 SHIRE

Name: Simulation of Hobit for an Interactive and Remote Experience

Keywords: Unity 3D, Optics, Education

**Functional Description:** SHIRE allows to have a simulation of the HOBIT device, an augmented table enhancing the teaching of optics at university level, in a completely digital version. It can be used outside of the classroom and still provide an experience similar to the one available on HOBIT. SHIRE can be used in a collaborative way, thanks to the connectivity between several instances of the software, allowing to work in groups on the same session.

Contact: Vincent Casamayou

Participants: Vincent Casamayou, Justin Dillmann, Martin Hachet, Bruno Bousquet, Lionel Canioni

### 7.2 New platforms

#### 7.2.1 OpenVIBE

Participants: Axel Bouneau, Fabien Lotte.

**External collaborators:** Thomas Prampart (*Inria Rennes - Hybrid*), Anatole Lécuyer (*Inria Rennes - Hybrid*).

OpenViBE is an open-source and free software dedicated to designing, testing and using braincomputer interfaces. In 2023, version 3.5.0 of OpenViBE was released, and some developpement has been made towards the upcomming 3.6.0 release. These updates include, among others, the following features that were developped by the Potioc team.

OpenViBE designer:

- New metaboxes: tonic and phasic filters for Galvanic Skin Response (GSR) (3.6.0)
- New metabox: asymmetry index for Electroencephalography (EEG) (3.6.0)
- New box: pulse rate calculator for Photoplethysmography (PPG) (3.6.0)
- Various bug fixes (3.5.0) and (3.6.0)

OpenViBE Acquisition server:

• Updated driver: Shimmer GSR driver (preformance and user interface improvements) (3.5.0)




Figure 3: The shimmer GSR+ device being used with OpenViBE

#### 7.3 Open data

- osf.io/nu4z3/ Research material and participants' sketches shared on OSF for the VIS'23 short paper Towards Autocomplete Strategies for Visualization Construction [40]
- osf.io/q5fr6/ Fabrication instructions for the prototype generated for the project *Edo: A Participatory Data Physicalization on the Climate Impact of Dietary Choices*[38]
- osf.io/ufzp5/ Research material (including data and analysis scripts) and Preregistration shared on OSF for the paper *Decoupling Judgment and Decision Making: A Tail of Two Tails* [20].
- osf.io/v4yxs/ Research material (including data and analysis scripts) and Preregistration shared on OSF for the paper *Augmented Reality waste accumulation visualization evaluation* [45].
- zenodo.org/records/7554429 A large public EEG database with users' profile information for motor imagery Brain-Computer Interface research [49]

### 8 New results

#### 8.1 Practical work in quantum physics

Participants: Vincent Casamayou, Justin Dillmann, Martin Hachet.

External collaborators:	Bruno Bousquet (Univ. Bordeaux), Lionel Canioni (Univ. Bordeaux),
	Jean-Paul Guillet (Univ. Bordeaux).

HQBIT (Hybrid Quantum Bench for Innovative Teaching), is a tangible and AR optical bench that we are developing to perform quantum optics experiments, based on the HOBIT platform. It allows the user to reproduce quantum optics experiments in a real-time simulated environment, using tangible reproductions of optical elements, and augmented reality to provide pedagogical information. This simulation includes numerous optical components (detectors, nonlinear crystal, pulsed laser and so on) and light characteristics (e.g. photons statistics and entanglement), which are required to recreate quantum optics phenomenons. This system was designed directly in collaboration with physicians working in the optics field to ensure the precision and accuracy of the simulation. Using HQBIT students can reproduce from scratch, key quantum optics experiments such as Alain Aspect's experiment, that demonstrate the entanglement between a pair of photons, or the Mach-Zehnder Interferometer, that illustrate wave-particle duality. See 4 and [48].

#### 8.2 Tangible interfaces for Railroad Traffic Monitoring

Participants: Maudeline Marlier, Arnaud Prouzeau, Martin Hachet.

Maudeline Marlier started her PhD in March 2022 at Potioc on a Cifre contract with the SNCF on the use of tangible interaction in railroad traffic monitoring control rooms. Automation in such context is increasing, particularly with the expanding train traffic worldwide, the role of humans remains essential. This is particularly true in case of crisis, where operators with different expertise need to collaborate to make critical decisions. We conducted an in-the-field study to observe how operators work and collaborate, especially in crisis scenarios, and identify the limits of the current approaches. Inspired by this, we developed a prototype to investigate the use of actuated tangible tokens on a tabletop to visualise and collaboratively explore different solutions to resolve incidents (see Fig. 5). To gauge the implications




Figure 4: TPhotons (light particles) detection experiment on HQBIT. On the projection screen, the user can directly compare the arrivals of photons on both Detectors. This experiment illustrates the wave-particle duality principle

and opportunities of our approach we performed formative evaluations with operators in a high-speed train control centre. Our results suggest that actuated tangible tokens are promising for collaboration, allowing the addition of information with a simple gesture and understanding easily through movements on the table. A paper on this is going to be submitted at ACM ISS 2024.

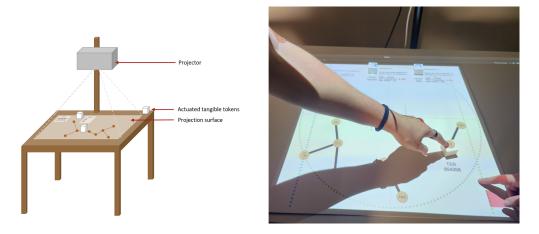


Figure 5: Schema (left) and picture (right) of the implemented prototype with projection and actuated tangible tokens.

#### 8.3 Avatars in Augmented Reality

 Participants:
 Adélaïde Genay, Martin Hachet.

 External collaborators:
 Anatole Lécuyer (Inria Rennes - Hybrid), Kiyoshi Kiyokawa (NAIST, Japan), Riku Otono (NAIST, Japan).

In 2023, we have continued our work with our colleagues from Japan, how it is possible to enhance the Sense of Embodiment (SoE) by introducing transitions between one real body and its virtual counterpart. In particular, we have showed that visual transitions effectively improve the SoE [32]. We are also exploring priming approaches that tend to show that SoE can be enhanced when the subject follows a mental preparation protocol.

#### 8.4 Knowledge Resources in Fabrication Workshops

Participants: Clara Rigaud, Yvonne Jansen.

**External collaborators:** Gilles Bailly.

Creating, using, and sharing knowledge resources is central to the culture and practice of fabrication workshops. We reviewed the research literature on these knowledge resources including the fields of Human Computer Interaction, but also Education and Design. We identify four goals that a maker may pursue when creating a resource: (1) Representing a fabrication project, (2) Reusing one's work, (3) Supporting reflection et (4) Communicating. For each of these goals, we articulate two challenges that makers may face. We then illustrate, through four examples, how this set of challenges can be used as a grid to compare different approaches, before discussing the relationship between the challenges and the tools to address them. This work resulted in an article published at IHM [36].

## 8.5 Position paper: An Interdisciplinary Approach to Designing and Evaluating Data-Driven Interactive Experiences for Sustainable Decision-Making

Participants: Yvonne Jansen, Ambre Assor, Pierre Dragicevic, Aymeric Ferron, Arnaud Prouzeau, Martin Hachet.

**External collaborators:** Thomas Le Gallic *(CIRED)*, Ivan Ajdukovic *(LESSAC)*, Eleonora Montagner *(LESSAC)*, Eli Spiegelman *(LESSAC)*, Angela Sutan *(LESSAC)* 

We wrote a position paper on our interdisciplinary research approach taken in the ANR Be-Aware project: Running long-term field studies is a valuable yet slow and costly approach to test the efficacy of interaction designs on people's everyday decision making and behavior. In this position paper we described the rationale behind an interdisciplinary approach to designing and evaluating data-driven interactive experiences for sustainable decision-making. We are a group consisting of HCI and visualization researchers, energy-economy modeling experts who work on mitigation pathways, and behavioral economists who run controlled experiments to study how people make decisions in an incentivized context. The intent of this collaboration is twofold: (1) we study how to design efficient data-driven experiences to help people build an intuition concerning the sustainability of daily choices and actions; (2) we explore the mutual benefit of working across disciplinary boundaries to go beyond the limits of our respective methodological toolboxes. We illustrated our approach through an example of a work-in-progress.

## 8.6 Exploring how to support Inuits in learning of RADAR imagery color scales data for sea ice safety

Participants: Hessam Djavaherpour, Yvonne Jansen.

**External collaborators:** Lynn Moorman (*Mount Royal University*), Faramarz Samavati (*University of Calgary*).

The changing climate and increasingly unpredictable sea ice conditions have created life-threatening risks for Inuit, the residents of the Arctic, who depend on the ice for transportation and livelihood. In response, they are turning to technology (e.g., RADAR imagery from the Canadian RADARSAT satellite) to augment their traditional knowledge of the ice and to map potential hazards. The difficulty lies in the actual RADAR interpretation process. In order to support understanding of the RADAR image content, we reported a work-in-progress, INTUIT, a physicalization that represents the RADAR reflection strength, which is highly influenced by surface roughness, as a tactile texture. Such tactile texture is made by resampling the RADAR imagery to a number of UV cells and mapping the average brightness value of each cell to a physical variable. A proof of concept was designed for a region in Baffin Island (Nunavut) and sent to the Arctic for initial feedback. Preliminary study results were promising and suggest that INTUIT could facilitate the interpretation learning process for RADAR imagery.

#### 8.7 Simulation of schizophrenia in AR

Participants: Claudia Krogmeier, Emma Tison, Justin Dillmann, Arnaud Prouzeau, Martin Hachet.

External collaborators: Antoinette Prouteau (Université de Bordeaux).

In collaboration with colleagues in neurophysiology from Université of Bordeaux, we explore the use of AR to let students in mental health better understand what schizophrenia is. This work is part of the Inria "Action Exploratoire" LiveIt and benefit from and interdisciplinary PhD funding from Université of Bordeaux.

Symptoms of schizophrenia are often difficult for those without schizophrenia to understand, which can lead to significant stigmatization towards those who experience this disorder. There exist numerous simulations of schizophrenia across different modalities such as audio recordings, desktop simulations, as well as virtual and augmented reality simulations which have tried to mitigate stigma. While many of these simulations have proven efficacious in reducing multiple elements of stigma, several others have instead increased the desire for social distance from those with schizophrenia. In our work, we are designing an interactive simulation of schizophrenia within an augmented reality application. We will investigate how users experience various symptoms, and determine if the developed simulation reduces stigma towards those with schizophrenia. We will collect both qualitative and quantitative data in order to understand the user's experience with the simulation, and expand upon our prototype in the future in order to investigate the representation of additional symptomatology through augmented reality.

#### 8.8 Use of Space in Immersive Analytics

Participants: Arnaud Prouzeau, Edwige Chauvergne, Pierre Dragicevic, Martin Hachet.

# **External collaborators:** Yidan Zhang (Monash University), Barrett Ens (Monash University), Sarah Goodwin (Monash University), Kadek Satriadi (Monash University).

An immersive system is one whose technology allows us to "step through the glass" of a computer display to engage in a visceral experience of interaction with digitally-created elements. As immersive technologies have rapidly matured to bring commercially successful virtual and augmented reality (VR/AR) devices and mass market applications, researchers have sought to leverage its benefits, such as enhanced sensory perception and embodied interaction, to aid human data understanding and sensemaking. In 2023, we focused mainly on the immersive visualisation of spatio-temporal datasets and on storytelling.

We particularly focused on space-time cube visualisation. The space-time cube is a common approach for spatial-temporal data visualisation. However, little research has investigated its design choices in virtual environments. We conducted two user studies to explore the relative effectiveness of visual encodings for an immersive layered space-time cube. In the first study, we evaluated data encodings on different map scales (See Fig. 6). Participants performed value identification, value comparison, and trend identification tasks. In the second study, we investigated the effect of shapes of visual objects on the perception of encoding for comparison and trend tasks. Our results suggested that colour overall performs the best while the effectiveness of area and thickness varies for different map scales and task types. The impact of shape is limited, as the results show that colour is more effective than area across the majority of studied shapes. We believe the findings will guide future designs of virtual space-time cube visualisations in enhancing data understanding. This work is under review at the conference CHI 2024.




Figure 6: llustration of the immersive space-time cube prototype used in Study 1. A campus map showing one year's worth of monthly energy consumption data for the selected building. The study tested the accuracy, speed and user preference of three popular data encodings (colour, area, thickness) across three map scales (small, medium, large) and for three types of user task (identify, compare and trend). Left: colour encoding on small scale. Middle: area encoding on medium scale. Right: thickness encoding on large scale.

With the PhD student Edwige Chauvergne, we also started exploring the use of immersive technologies to visualise data in the context of storytelling. More specifically we are studying the transition between abstract visualisation with quantitative information with an exocentric view and the context of one specific data point with an egocentric point of view that can be more engaging, visceral and lead to an enhanced emotional response. We used data on feminicides in France as a case study.

### 8.9 Immersive and Collaborative Practical Activities for Education

Participants: Juliette Le Meudec, Arnaud Prouzeau, Martin Hachet.




Figure 7: Creative problem-solving task implemented to study collaboration. The participants have to design a vehicules using four different cubes.

**External collaborators:** Anastasia Bezerianos (*Equipe ILDa - Inria Saclay*), Chloé Mercier (*Equipe Mnemosyne - Inria Bordeaux*).

Immersive technologies hold significant promise in engaging students in educational activities. Theses technologies can foster interaction, immersion, and collaboration among students, creating unique opportunities to enhance various aspects of learning. However, collaboration in virtual reality can be challenging. Habits of collaboration developed in real life may not necessarily translate to this environment. For instance, some communication and problem-solving methods may require some adaptation as there is a lack of some "social clues" in VR such as the absence of facial expressions, giving rise to challenges associated with the use of these emerging educational technologies. In addition, VR also offers highly interesting new perspectives for education, enabling us to imagine new ways of working together. Therefore, it becomes imperative to closely explore the process of collaboration in virtual reality, with a focus on the learning perspective, an area where virtual reality is experiencing significant growth.

We thus implemented a virtual reality application specifically designed to study collaboration between two individuals engaged in an educational task focused on creative problem-solving. This task was inspired by a task designed in the ANR project CreaCube () with real physical robots. In this task, participants are asked to assemble a vehicle with 4 cubes provided without any explanations about the functionality of each cube (see Fig. 7). They have to observe the cubes and trial different combinations to allow them understand what each cube do. Our application offers a unique way of studying collaborative processes in the specific context of learning, opening up new avenues for improving educational experiences using virtual reality. This is part of the ANR JCJC project ICARE and is going to be submitted as a Work In Progress at IHM 2024.

#### 8.10 ARwavs (updated 2023)

Participants: Ambre Assor, Pierre Dragicevic, Arnaud Prouzeau, Martin Hachet.



Figure 8: Examples of augmented reality visualization experiences. Single-use plastic cups accumulated for a given period of time (left); Material displaced and emitted to manufacture about eight smartphones (middle); Volume of dirty water produced, visualized in a bathroom as if it was flooded (right).

The negative impact humans have on the environment is partly caused by thoughtless consumption leading to unnecessary waste. A likely contributing factor is the relative invisibility of waste: waste produced by individuals is either out of their sight or quickly taken away. Nevertheless, waste disposal systems sometimes break down, creating natural information displays of waste production that can have educational value. We take inspiration from such natural displays and introduce a class of situated visualizations we call *Augmented Reality Waste Accumulation Visualizations* or ARwavs, which are literal representations of waste data embedded in users' familiar environment. We implemented examples of ARwavs (see Figure 8) and demonstrated them in feedback sessions with experts in pro-environmental behavior, and during a large tech exhibition event. We discuss general design principles and trade-offs for ARwavs. Finally, we conducted a study suggesting that ARwavs yield stronger emotional responses than non-immersive waste accumulation visualizations and plain numbers.

Late 2022, we published an early preprint on this work [45]. In 2023, we published the work in the ACM Journal on Computing and Sustainable Societies (in press) and gave a demo at the CHI 2023 conference [25].

#### 8.11 Handling Non-Visible Referents in Situated Visualizations

Participants: Ambre Assor, Arnaud Prouzeau, Martin Hachet, Pierre Dragicevic.

Situated visualizations are a type of visualization where data is presented next to its physical referent (i.e., the physical object, space, or person it refers to), often using augmented-reality displays. While situated visualizations can be beneficial in various contexts and have received research attention, they are typically designed with the assumption that the physical referent is visible. However, in practice, a physical referent may be obscured by another object, such as a wall, or may be outside the user's visual field. In a paper published in the Transactions on Visualization & Computer Graphics (TVCG) [16], we proposed a conceptual framework and a design space to help researchers and user interface designers handle non-visible referents in situated visualizations. We first provided an overview of techniques proposed in the past for dealing with non-visible objects in the areas of 3D user interfaces, 3D visualization, and mixed reality. From this overview, we derived a design space that applies to situated visualizations and employ it to examine various trade-offs, challenges, and opportunities for future research in this area.

## 8.12 Designing Resource Allocation Tools to Promote Fair Allocation: Do Visualization and Information Framing Matter?

Participants: Pierre Dragicevic.

#### External collaborators: Arnav Verma, Luiz Morais, Fanny Chevalier.

Studies on human decision-making focused on humanitarian aid have found that cognitive biases can hinder the fair allocation of resources. However, few HCI and Information Visualization studies have explored ways to overcome those cognitive biases. This work published at the CHI 2023 Conference on Human Factors in Computing Systems [39] investigates whether the design of interactive resource allocation tools can help to promote allocation fairness. We specifically studied the effect of presentation format (using text or visualization) and a specific framing strategy (showing resources allocated to groups or individuals). In our three crowdsourced experiments, we provided different tool designs to split money between two fictional programs that benefit two distinct communities. Our main finding indicated that individual-framed visualizations and text may be able to curb unfair allocations caused by group-framed designs. This work opens new perspectives that can motivate research on how interactive tools and visualizations can be engineered to combat cognitive biases that lead to inequitable decisions.

#### 8.13 Decoupling Judgment and Decision Making: A Tale of Two Tails

Participants: Pierre Dragicevic.

External collaborators: Başak Oral, Alexandru Telea, Evanthia Dimara.

Is it true that if citizens understand hurricane probabilities, they will make more rational decisions for evacuation? Finding answers to such questions is not straightforward in the literature because the terms "judgment" and "decision making" are often used interchangeably. This terminology conflation leads to a lack of clarity on whether people make suboptimal decisions because of inaccurate judgments of information conveyed in visualizations or because they use alternative yet currently unknown heuristics. To decouple judgment from decision making, we reviewed relevant concepts from the literature and presented two preregistered experiments (N=601) to investigate if the task (judgment vs. decision making), the scenario (sports vs. humanitarian), and the visualization (quantile dotplots, density plots, probability bars) affect accuracy. While experiment 1 was inconclusive, we found evidence for a difference in experiment 2. Contrary to our expectations and previous research, which found decisions less accurate than their direct-equivalent judgments, our results pointed in the opposite direction. Our findings further revealed that decisions were less vulnerable to status-quo bias, suggesting decision makers may disfavor responses associated with inaction. We also found that both scenario and visualization types can influence people's judgments and decisions. Although effect sizes are not large and results should be interpreted carefully, we concluded that judgments cannot be safely used as proxy tasks for decision making, and discuss implications for visualization research and beyond. This work was published in the IEEE Transactions on Visualization and Computer Graphics [20]. Materials and preregistrations are available at osf.io/ufzp5/.

#### 8.14 Zooids (book section)

Participants: Pierre Dragicevic.

**External collaborators:** Mathieu Le Goc, Charles Perin, Sean Follmer, Jean-Daniel Fekete.

Physical data visualizations tap into our lifelong experience of perceiving and manipulating the physical world, either alone or with other people. However, most physical visualizations are either monolithic and static, or require human intervention to be rearranged. Back in 2018, we drew inspiration from existing physical interactive systems and data storytelling practices with physical tokens to develop Zooids, tiny wheeled robots that can move rapidly on any horizontal surface. We used Zooids to explore physical data visualizations that can (1) be manipulated by humans, and (2) update themselves through computerized mechanisms. In 2023, we wrote a section [43] in the book Making with Data: Physical Design and Craft in a Data-Driven World to explain our design process.

## 8.15 Small Data – Visualizing Simple Datasets for Communication and Decision Making (HDR)

Participants: Pierre Dragicevic.

In 2023, Pierre Dragicevic defended his habilitation thesis [44]. This habilitation thesis presents research projects that explore how data visualizations can be used to communicate quantitative facts and support decisions. The thesis identifies the umbrella topic of "small data" as the common denominator for these projects, as they all involve datasets that are smaller than what is typically found in the information visualization literature. Although much of this literature focuses on large datasets, this thesis shows that we often do not know how to best visualize even small datasets, and that interesting research questions can also arise from such datasets.

The first part of this thesis focuses on supporting rational judgments and decisions with data visualizations. It examines whether data visualization can improve reasoning with base rates, it looks at whether a cognitive bias called the attraction effect transfers to data visualizations, and discusses how to generally evaluate data visualizations for decision making.

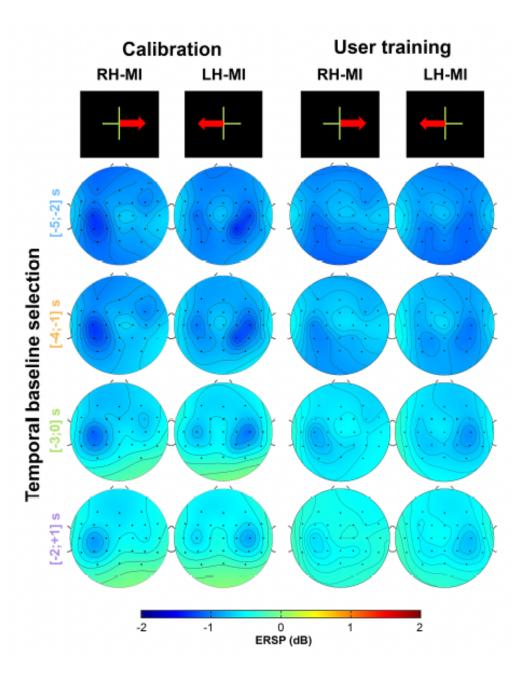
The second part of this thesis discusses how to support effective communication with data visualizations. It begins by exploring different ways in which researchers can communicate their data to their peers: first through tabular visualizations, and then through multiverse analyses. It then reports on two studies examining how to communicate data to large audiences: a replication study on whether trivial charts can hinder truthful communication, and a study on how to convey data on humanitarian issues.

Finally, a concluding chapter brings together several of the research problems discussed here by offering perspectives on how data visualization can support rational decisionmaking and effective communication on humanitarian issues. It discusses how can the effective altruism movement inform research in this area, and how may immersive displays be used to connect people to invisible or distant suffering.

## 8.16 Impact of the baseline temporal selection on the ERD/ERS analysis for Motor Imagery-based BCI.

Participants: Sébastien Rimbert, David Trocellier, Fabien Lotte.

Motor Imagery-based Brain-Computer Interfaces (MI-BCIs) are neurotechnologies that exploit the modulation of sensorimotor rhythms over the motor cortices, respectively known as Event-Related Desynchronization (ERD) and Synchronization (ERS). The interpretation of ERD/ERS is directly related to the selection of the baseline used to estimate them, and might result in a misleading ERD/ERS visualization. In fact, in BCI paradigms, if two trials are separated by a few seconds, taking a baseline close to the end of the previous trial could result in an over-estimation of the ERD, while taking a baseline too close to the upcoming trial could result in an underestimation of the ERD. This phenomenon may cause a functional misinterpretation of the ERD/ERS phenomena in MI-BCI studies. This may also impair BCI performances for MI vs Rest classification, since such baselines are often used as resting states. In this paper, we propose to investigate the effect of several baseline time window selections on ERD/ERS



modulations and BCI performances. Our results show that considering the selected temporal baseline effect is essential to analyze the modulations of ERD/ERS during MI-BCI use [37].

Figure 9: Topographic map of ERD/ERS% (grand average, n=71) in the alpha/mu+beta band during the right-hand and left-hand MIs for both calibration and user training sessions for different baselines. A blue colour corresponds to a strong ERD and a red one to a strong ERS. Red electrodes indicate a significant difference (p<0.01) with a FDR (False Discovery Rate) correction.

## 8.17 Long-term kinesthetic motor imagery practice with a BCI: Impacts on user experience, motor cortex oscillations and BCI performances.

Participants: Sébastien Rimbert.

External collaborators: Stéphanie Fleck (Univ. Lorraine).

Kinesthetic motor imagery (KMI) generates specific brain patterns in sensorimotor rhythm over the motor cortex (called event-related (de)-synchronization, ERD/ERS), allowing KMI to be detected by a Brain-Computer Interface (BCI) through electroencephalographic (EEG) signal. Because performing a KMI task stimulates synaptic plasticity, KMI-based BCIs hold promise for many applications requiring long-term KMI practice (e.g., sports training or post-stroke rehabilitation). However, there is a lack of studies on the long-term KMI-based BCI interactions, especially regarding the relationship between intrapersonal factors and motor pattern variations. This pilot study aims to understand better (i) how brain motor patterns change over time for a given individual, (ii) whether intrapersonal factors might influence BCI practice, and (iii) how the brain motor patterns underlying the KMI task (i.e., ERDs and ERSs) are modulated over time by the BCI user's experience. To this end, we recruited an expert in this mental task who performed over 2080 KMIs in 26 different sessions over a period of five months. The originality of this study lies in the detailed examination of cross-referenced data from EEG signals, BCI data performance, and 13 different surveys. The results show that this repetitive and prolonged practice did not diminish his well-being and, in particular, generated a sense of automatization of the task. We observed a progressive attenuation of the ERD amplitude and a concentration in the motor areas as the sessions accumulated. All these elements point to a phenomenon of neural efficiency. If confirmed by other studies, this phenomenon could call into question the quality of the BCI in providing continuous stimulation to the user. In addition, the results of this pilot study provide insights into what might influence the response of the motor cortex (e.g. emotions, task control, diet, etc.) and promising opportunities for improving the instructional design of BCIs intended for long-term use [21].

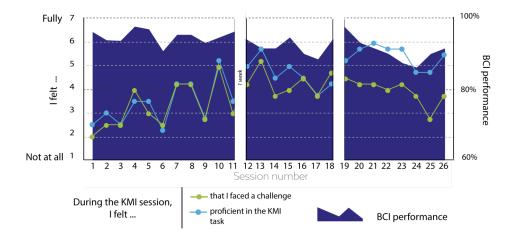


Figure 10: Diagram describing the BCI performance of accuracy (TS+LR method) and the feeling of the KMI task proficiency and of being faced with a challenge for all sessions.

#### 8.18 Detection of Motor Cerebral Activity During General Anesthesia

Participants: Sebastien Rimbert, Fabien Lotte, Valérie Marissens.

External collaborators:	Claude Mestelman (CHRU Brabois), Laurent Bougrain (Univ. Lor-
	raine), Denis Schmartz (Erasme Hospital), Ana Maria Cebolla (Univ.
	Bruxelles), Guy Cheron (Univ. Bruxelles), Seyed Javad Bidgoli (CHRU
	Brugmann).

#### 8.18.1 Detection of Motor Cerebral Activity After Median Nerve Stimulation During General Anesthesia (STIM-MOTANA): Protocol for a Prospective Interventional Study

Background Accidental awareness during general anesthesia (AAGA) is defined as an unexpected awareness of the patient during general anesthesia. This phenomenon occurs in 1%-2% of high-risk practice patients and can cause physical suffering and psychological after-effects, called posttraumatic stress disorder. In fact, no monitoring techniques are satisfactory enough to effectively prevent AAGA; therefore, new alternatives are needed. Because the first reflex for a patient during an AAGA is to move, but cannot do so because of the neuromuscular blockers, we believe that it is possible to design a brain-computer interface (BCI) based on the detection of movement intention to warn the anesthetist. To do this, we propose to describe and detect the changes in terms of motor cortex oscillations during general anesthesia with propofol, while a median nerve stimulation is performed. We believe that our results could enable the design of a BCI based on median nerve stimulation, which could prevent AAGA. Objective To our knowledge, no published studies have investigated the detection of electroencephalographic (EEG) patterns in relation to peripheral nerve stimulation over the sensorimotor cortex during general anesthesia. The main objective of this study is to describe the changes in terms of event-related desynchronization and event-related synchronization modulations, in the EEG signal over the motor cortex during general anesthesia with propofol while a median nerve stimulation is performed [22].

#### 8.18.2 Detection of Cerebral Electroencephalographic Patterns After Median Nerve Stimulation During Propofol-Induced General Anesthesia : a Prospective Interventional Cohort Study

Devices used to assess depth of anesthesia and clinical parameters may not be sufficient to prevent intraoperative accidental awareness. An alternative would be to detect the patient's intention to move in order to alert the medical staff. We believe that the data obtained after multiple median nerve stimulation (MNS) during general anesthesia will help us to prevent intraoperative awareness. In this prospective, interventional trial, 30 volunteers aged from 18 to 81 years with informed consent will be enrolled for scheduled surgery from 15th January 2023 to 31st December 2026. This study is approved by the CHU Brugmann ethical committee (CE 2021/225) and is registered at EUDRACT (2021-006457-56) and ClinicalTrials.gov (NCT05272202). EEG data based on MNS is first recorded with the patient awake, then a second recording is made under general anesthesia during the surgery. MNS is obtained by electrodes placed on the wrist. Our intermediate results (n=4 curarized patients) shows the ERS in the mu/beta frequency band after MNS before general anesthesia. After propofol induction, the post-stimulation ERS disappears significantly. The preliminary data extracted from the ERD/ERS consecutive to MNS seems to disappear with high concentration of propofol contrary to previous studies at lower levels2. Therefore, this study is not conclusive in terms of the ERD/ERS patterns used but other EEG features (i.e., brain connectivity, somatosensory evoked potential) could be investigated and will be the subject of future research [52].

## 8.19 Improving motor imagery detection with a BCI based on somesthetic non invasive stimulations

Participants: Sebastien Rimbert.

One of the most prominent BCI types of interaction is Motor Imagery (MI)-based BCI. Users control a system by performing MI tasks, e.g., imagining hand/foot movements detected from EEG signals. Indeed, movements and imagination of movements activate similar neural networks, enabling the MI-based

BCI to exploit the modulations known as Event-Related Desynchronization (ERD) and Event-Related Synchronization (ERS). However, two important challenges remain before using such MI-BCIs on a large scale: (i) be able to detect the MI of the user without any temporal markers for instructions (often given by sound or visual cues) and (ii) achieve sufficient accuracy (>80%) to ensure the reliability of a BCI device that could be used by the participants. We presented this work at the BCI meeting 2023 [51].

## 8.20 DUPE MIBCI: database with user's profile and EEG signals for motor imagery brain computer interface research:

Participants:Pauline Dreyer, Aline Roc, Camille Benaroch, Thibaut Monseigne,<br/>Sebastien Rimbert, Fabien Lotte.

The creation of the large BCI database published on Zenodo on January 9, 2023, containing (electroencephalographic signals from 87 human participants, associated BCI user performances, detailed information on demographics, personality profile, cognitive traits, and experimental instructions and codes) led to an article [19] published in Scientific Data by Nature on September 5, 2023. It presents the database and explains 1) the experimental protocols, 2) the usefulness of the database for different studies, 3) and the technical validation of the database. Indeed, our results show consistency with the literature, both in terms of classification performance for right-left discrimination (see Fig. 11) and in terms of ERSP variation. During the motor imagery tasks, there is an activation of the motor cortex with contralateral ERD (see Fig. 12).

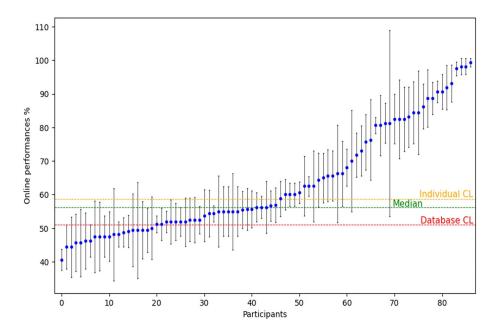


Figure 11: Scatter plot showing the average BCI performance of the 4 runs per subject. Blue points represent BCI performance averaged over the 4 recorded per participant. Connected black lines indicate the standard deviation per run. Individual chance level: 58,7%, Median: 57,5%, Database chance level: 51%.

Such database could prove useful for various studies, including but not limited to: (1) studying the relationships between BCI users' profiles and their BCI performances, (2) studying how EEG signals properties varies for different users' profiles and MI tasks, (3) using the large number of participants to design cross-user BCI machine learning algorithms or (4) incorporating users' profile information into the design of EEG signal classification algorithms.

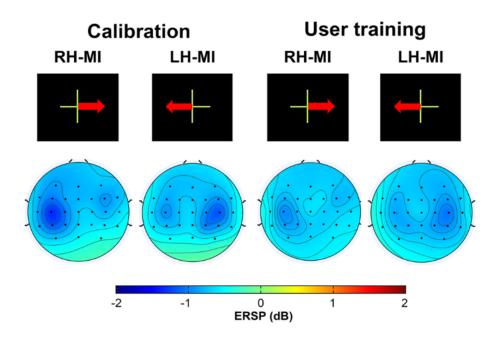


Figure 12: Topographic maps illustrating the ERD/ERS% (grand mean, n=80) in the alpha/mu+beta band during both right and left motor imagery (MI) tasks in both the calibration and user training phases. The time window considered is from 3 to 8 seconds.

### 8.21 Towards curating personalized art exhibitions in Virtual Reality with multimodal Electroencephalography-based Brain-Computer-Interfaces:

**Participants:** Marc Welter, Axel Bouneau, Jonathan Baum, Ines Audinet, Fabien Lotte.

The EEG correlates of art preference are not yet well understood scientifically. We contributed a literature review on the oscillatory EEG correlates of art preference that was presented during as posters at the BCI Society Meeting and in Torun, and submitted for publication in the journal Frontiers in Neuroergonomics. We also developed a novel experimental protocol to measure a subject's aesthetic experience in a virtual museum environment with EEG, GSR and PPG. To this end, we also established a data set of diverse visual art works that will be released in the public domain. This work was presented as a talk at CORTICO2023 and at the BCI Society Meeting 2023 in a masterclass [56]. We, then, collected physiological data and subjective preference ratings from 20 healthy adult subjects. Preliminary data analysis suggests that, at least for some persons, preference for static visual art correlates positively with an increase of activity in the EEG alpha frequency band measured by occipital electrodes located above the visual cortex.

## 8.22 Independent linear discriminant analysis: The first step in including covariates in EEG classification

Participants: David Trocellier, Fabien Lotte.

The classification algorithms usually used in BCI are based on an analysis called linear discriminant analysis (LDA). Despite being the state of the art in online classification algorithm in our field, this algorithm is known not to be robust to neuronal changes that can appear during BCI such as fatigue or anxiety. To address these limitations, we developed a modification of the LDA algorithm, which we

called invariant LDA (iLDA). This new model aimed to be robust to covariates known to influence BCI control. It showed significant improvements in classification accuracy on simulated data. However, so far, it has not demonstrated yet improvement in classification performance on real EEG data for the covariates we tested (Fatigue, anxiety, motivation, attention). This work has been presented at national and international conferences [55].

#### 8.23 Riemannian ElectroCardioGraphic signal classification

Participants: Fabien Lotte.

External collaborators: Aurelien Appriou (Flit Sport).

Estimating mental states such as cognitive workload from ElectroCardioGraphic (ECG) signals is a key but challenging step for many fields such as ergonomics, physiological computing, medical diagnostics or sport training. So far, the most commonly used machine learning algorithms to do so are linear classifiers such as Support Vector Machines (SVMs), often resulting in modest classification accuracies. However, Riemannian Geometry-based Classifiers (RGC), and more particularly the Tangent Space Classifiers (TSC), have recently shown to lead to state-of-the-art performances for ElectroEncephaloGraphic (EEG) signals classification. However, RGCs have never been explored for classifying ECG signals. Therefore, in this paper we design the first Riemannian geometry-based TSC for ECG signals, evaluate it for classifying two levels of cognitive workload, i.e., low versus high workload, and compare results to the ones obtained using an algorithm that is commonly used in the literature: the SVM. Our results indicated that the proposed ECG-TSC significantly outperformed an ECG-SVM classifier (a commonly used algorithm in the literature) when using 6, 10, 20, 30 and 40seconds time windows, suggesting an optimal time window length of 120 seconds (65.3% classification accuracy for the TSC, 57.8% for the SVM). Altogether, our results showed the value of RGCs to process ECG signals, opening the door to many other promising ECG classification applications. This work was published as a conference paper in the 4th Latin-American Workshop on Computational Neuroscience [24].

## 8.24 Novel SPD matrix representations considering cross-frequency coupling for EEG classification using Riemannian geometry

Participants: Fabien Lotte.

**External collaborators:** Maria Sayu Yamamoto (*Univ. Paris-Saclay*), Apolline Mellot (*Univ. Paris-Saclay*), Sylvain Chevallier (*Univ. Paris-Saclay*).

Accurate classification of cognitive states from Electroencephalographic (EEG) signals is crucial in neuroscience applications such as Brain-Computer Interfaces (BCIs). Classification pipelines based on Riemannian geometry are often state-of-the-art in the BCI field. In this type of BCI, covariance matrices based on EEG signals of independent frequency bands are used as classification features. However, there is significant neuroscience evidence of neural interactions across frequency bands, such as crossfrequency coupling (CFC). Therefore, in this paper, we propose novel symmetric positive definite (SPD) matrix representations considering CFC for Riemannian geometry-based EEG classification. The spatial interactions of phase and amplitude within and between frequency bands are described in three different CFC SPD matrices. This allows us to include additional discriminative neurophysiological features that are not available in the conventional Riemannian EEG features. Our method was evaluated using a mental workload classification task from a public passive BCI dataset. Our fused model of the three CFC covariance matrices showed statistically significant improvements in average classification accuracies from the conventional covariance matrix in the theta and alpha bands by 18.32% and in the beta and gamma bands by 4.34% with smaller standard deviations. This result confirmed the effectiveness of considering more diverse neurophysiological interactions within and between frequency bands for Riemannian EEG classification. This work was published at the EUSIPCO 2023 conference [41].

## 8.25 Modeling complex EEG data distribution on the Riemannian manifold toward outlier detection and multimodal classification

Participants: Fabien Lotte.

External collaborators:	Maria Sayu Yamamoto (Univ. Paris-Saclay), Yuichi Tanaka, Toshi-
	hisa Tanaka, Frédéric Dehais, Md Rabiul Islam, Khadijeh Sadatnejad.

The usage of Riemannian geometry for Brain-computer interfaces (BCIs) has gained momentum in recent years. Most of the machine learning techniques proposed for Riemannian BCIs consider the data distribution on a manifold to be unimodal. However, the distribution is likely to be multimodal rather than unimodal since high-data variability is a crucial limitation of electroencephalography (EEG). In this paper, we propose a novel data modeling method for considering complex data distributions on a Riemannian manifold of EEG covariance matrices, aiming to improve BCI reliability. Our method, Riemannian spectral clustering (RiSC), represents EEG covariance matrix distribution on a manifold using a graph with proposed similarity measurement based on geodesic distances, then clusters the graph nodes through spectral clustering. This allows flexibility to model both a unimodal and a multimodal distribution on a manifold. RiSC can be used as a basis to design an outlier detector named outlier detection Riemannian spectral clustering (oden-RiSC) and a multimodal classifier named multimodal classifier Riemannian spectral clustering (mcRiSC). All required parameters of odenRiSC/mcRiSC are selected in data-driven manner. Moreover, there is no need to pre-set a threshold for outlier detection and the number of modes for multimodal classification. The experimental evaluation revealed odenRiSC can detect EEG outliers more accurately than existing methods and mcRiSC outperformed the standard unimodal classifier, especially on highvariability datasets. odenRiSC/mcRiSC are anticipated to contribute to making real-life BCIs outside labs and neuroergonomics applications more robust. This work was published in the journal IEEE Transactions on Biomedical Engineering [23].

## 9 Bilateral contracts and grants with industry

### 9.1 Bilateral contracts with industry

SNCF - Cifre:

Participants: Maudeline Marlier, Arnaud Prouzeau, Martin Hachet.

- Duration: 2022-2025
- Local coordinator: Arnaud Prouzeau
- We started a collaboration with SNCF around the PhD thesis (Cifre) of Maudeline Marlier. The objective is to rethink railway control rooms with interactive tabletop projections.

## 10 Partnerships and cooperations

#### **10.1** International research visitors

#### **10.1.1** Visits to international teams

#### **Research stays abroad**

#### **Ambre Assor**

Visited institution: Ecole de Technology Supérieur (ETS) Montréal

Country: Canada

Dates: 01/06/2023-01/09/2023

- **Context of the visit:** Research visit with Michael McGuffin to work on transition between abstract and situated visualisation in augmented reality.
- **Mobility program/type of mobility:** Research stay cofinanced by the LaBRI AAP Générique and the ANR Ember project.

#### Morgane Koval

Visited institution: University of Toronto

Country: Canada

- Dates: 26/06/2023 14/08/2023
- **Context of the visit:** Research visit with Fanny Chevalier to work on visualizing travel uncertainty on maps.
- **Mobility program/type of mobility:** Research stay cofinanced by the LaBRI AAP Générique and the ANR Ember project.

#### **Fabien Lotte & Marc Welter**

Visited institution: Tokyo University of Agriculture and Technology (TUAT)

Country: Japan

Dates: 10/08/2023 - 28/08/2023

- **Context of the visit:** Research stay to collaborate on Brain-Computer Interfaces in Prof. Toshihisa Tanaka laboratory at TUAT. F. Lotte was a visiting professor there, and M. Welter a visiting PhD student.
- **Mobility program/type of mobility:** Research stay financed by TUAT GIR (Global Innovation Research) program.

#### **David Trocellier**

Visited institution: Nanyang Technological University (NTU)

Country: Singapore

Dates: 01/10/2023-31/12/2023

- **Context of the visit:** Visit to the laboratory of Cuntai Guan (CBCR) to discover one of the leading deep learning teams in the field of BCI and to work on the development of new classification classification algorithms robust to factors known to have an influence on BCI control performance.
- **Mobility program/type of mobility:** Research stay financed by the "Académie Française" and the "collège des écoles doctorales" of Univ. Bordeaux.

#### **10.2** European initiatives

#### 10.2.1 Horizon Europe

#### CHRISTERA Project BITSCOPE :

Participants: Marc Welter, Axel Bouneau, Fabien Lotte, Jonathan Baum.

- Title: BITSCOPE: Brain Integrated Tagging for Socially Curated Online Personalised Experiences
- Duration: 2022-2025
- Partners: Dublin City (Ireland), Univ. Polytechnic Valencia (Spain), Univ. Nicolas Corpernicus (Poland), Inria (France)
- Coordinator: Tomas Ward
- This project presents a vision for brain computer interfaces (BCI) which can enhance social relationships in the context of sharing virtual experiences. In particular we propose BITSCOPE, that is, Brain-Integrated Tagging for Socially Curated Online Personalised Experiences. We envisage a future in which attention, memorability and curiosity elicited in virtual worlds will be measured without the requirement of "likes" and other explicit forms of feedback. Instead, users of our improved BCI technology can explore online experiences leaving behind an invisible trail of neural data-derived signatures of interest. This data, passively collected without interrupting the user, and refined in quality through machine learning, can be used by standard social sharing algorithms such as recommender systems to create better experiences. Technically the work concerns the development of a passive hybrid BCI (phBCI). It is hybrid because it augments electroencephalography with eye tracking data, galvanic skin response, heart rate and movement in order to better estimate the mental state of the user. It is passive because it operates covertly without distracting the user from their immersion in their online experience and uses this information to adapt the application. It represents a significant improvement in BCI due to the emphasis on improved denoising facilitating operation in home environments and the development of robust classifiers capable of taking inter- and intra-subject variations into account. We leverage our preliminary work in the use of deep learning and geometrical approaches to achieve this improvement in signal quality. The user state classification problem is ambitiously advanced to include recognition of attention, curiosity, and memorability which we will address through advanced machine learning, Riemannian approaches and the collection of large representative datasets in co-designed user centred experiments.

#### Inria-DFKI NEARBY :

Participants: Fabien Lotte, Sebastien Rimbert.

- Title: Noise and Variability Free Brain-Computer Interfaces
- Duration: 2023-2027
- Partners: Inria Bordeaux (Potioc & Mnemosyne), DFKI Saarbrucken, DFKI Bremen
- Coordinators: Fabien Lotte & Maurice Rekrut
- While Brain-Computer Interfaces (BCI) are promising for many applications, e.g., assistive technologies, man-machine teaming or motor rehabilitation, they are barely used uut-of-the-lab due to a poor reliability.Electroencephalographic (EEG) brain signals are indeed very noisy and variable, both between and within users. To address these issues, we first propose to join Inria and DFKI

forces to build large-scale multicentric and open EEG-BCI databases, with controlled noise and variability sources, for BCIs based on motor and speech activity. Building on this data we will then design new Artificial Intelligence algorithms, notably based on Deep Learning, dedicated to EEG denoising and variability-robust EEG-decoding. Such algorithms will be implemented both on open-source software as well as FPGA hardware, and then demonstrated in two out-of-the-lab BCI applications: Human-Robot collaboration and exoskeleton control

#### **10.3** National initiatives

#### ANR Project BeAware :

**Participants:** Martin Hachet, Yvonne Jansen, Pierre Dragicevic, Arnaud Prouzeau, Fabien Lotte, Aymeric Ferron, Ambre Assor.

- Duration: 2023-2026
- Partners: CIRED, LESSAC-BSB
- Coordinator: Martin Hachet
- BeAware explores how augmented reality (AR) systems can reduce the spatial and temporal distance between people's choices and their environmental impact. We design interactive visualizations that integrate concrete environmental consequences (e.g. waste accumulation, rare earth mining) directly into people's surroundings. This interdisciplinary research will be informed and validated by incentivized and controlled behavioral economics experiments based on game-theoretical models, and be guided by real environmental data and scenarios
- website: BeAware

#### ANR Project EMBER :

Participants: Pierre Dragicevic, Martin Hachet, Yvonne Jansen, Arnaud Prouzeau, Ambre Assor.

- Duration: 2020-2024
- Partners: Inria/AVIZ, Sorbonne Université
- Coordinator: Pierre Dragicevic
- The goal of the project is to study how embedding data into the physical world can help people to get insights into their own data. While the vast majority of data analysis and visualization takes place on desktop computers located far from the objects or locations the data refers to, in situated and embedded data visualizations, the data is directly visualized near the physical space, object, or person it refers to.
- website: Ember

#### ANR JCJC ICARE :

Participants: Arnaud Prouzeau, Martin Hachet, Yvonne Jansen, Juliette Le Meudec.

- Duration: 2023-2026
- Partners: Inria/ILDa, Monash University, Queensland University
- Coordinator: Arnaud Prouzeau
- In this project, we explore the use of immersive technologies for collaborative learning. First in fully virtual reality environments and then in heterogeneous ones which include different types of devices (e.g. AR/VR, wall displays, desktops), we will design interaction techniques to improve how people collaborate in practical learning activities.
- website: ICARE

#### ANR BCI4IA :

Participants: Sebastien Rimbert, Fabien Lotte, Valerie Marissens.

- Duration: 2023-2027
- Partners: Inria, LORIA, CHRU Nancy, CHU Brugmann, Univ. Libre Bruxelles
- Coordinator: Claude Meistelman
- The BCI4IA project aims to design a brain-computer interface to enable reliable general anesthesia (GA) monitoring, in particular to detect intraoperative awareness. Currently, there is no satisfactory solution to do so whereas it causes severe post-traumatic stress disorder. "I couldn't breathe, I couldn't move or open my eyes, or even tell the doctors I wasn't asleep." This testimony shows that a patient's first reaction during an intraoperative awareness is usually to move to alert the medical staff. Unfortunately, during most surgery, the patient is curarized, which causes neuromuscular block and prevents any movement. To prevent intraoperative awareness, we propose to study motor brain activity under GA using electroencephalography (EEG) to detect markers of motor intention (MI) combined with general brain markers of consciousness. We will analyze a combination of MI markers (relative powers, connectivity) under the propofol anesthetics, with a brain-computer interface based on median nerve stimulation to amplify them. Doing so will also require to design new machine learning algorithms based on one-class (rest class) EEG classification, since no EEG examples of the patient's MI under GA are available to calibrate the BCI. Our preliminary results are very promising to bring an original solution to this problem which causes serious traumas.
- website: BCI4IA

#### ANR PROTEUS :

Participants: Fabien Lotte, Sebastien Rimbert, Pauline Dreyer, David Trocellier.

- Duration: 2023-2027
- Partners: Inria, LAMSADE, ISAE-SupAero, Wisear
- Coordinator: Fabien Lotte
- Whereas BCI are very promising for various applications they are not reliable. Their reliability degrades even more when used across contexts (e.g., across days, for changing users' states or applications used) due to various sources of variabilities. Project PROTEUS proposes to make BCIs robust to such variabilities by 1) Systematically measuring BCI and brain signal variabilities across various contexts while sharing the collected databases; 2) Characterising, understanding and modelling the variability and their sources based on these new databases; and 3) Tackling these variabilities by designing new machine learning algorithms optimally invariant to them according to our models, and using the resulting BCIs for two practical applications affected by variabilities: tetraplegic BCI user training and auditory attention monitoring at home or in flight.
- website: PROTEUS

#### AeX Inria Live-It :

**Participants:** Arnaud Prouzeau, Martin Hachet, Emma Tison, Claudia Krogmeier, Justin Dillmann.

- Duration: 2022-2024
- Partners: Université de Bordeaux NeuroPsychology
- Coordinator: Arnaud Prouzeau and Martin Hachet
- In collaboration with colleagues in neuropsychology (Antoinette Prouteau), we are exploring how augmented reality can help to better explain schizophrenia and fight against stigmatization. This project is directly linked to Emma Tison's PhD thesis.

#### AeX I-Am :

Participants: Pierre Dragicevic, Leana Petiot.

- Duration: 2023-2026
- · Partners: Flower team, Université de Bordeaux Psychology
- · Coordinator: Pierre Dragicevic and Hélène Sauzéon

- Title: The influence of augmented reality on autobiographical memory: a study of involuntary and false memories. Abstract: Although the Metaverse quickly raised a number of questions about its potential benefits and dangers for humans, augmented reality (AR) has made its way into our lives without raising such questions. The present program proposes to initiate this questioning by evaluating the impact of AR on our autobiographical memory, i.e. the memory that characterizes the "self" of each of us, by investigating the human and technical factors conducive to or, on the contrary, protective of memory biases.
- website: I-am

## 11 Dissemination

### 11.1 Promoting scientific activities

#### 11.1.1 Scientific events: organisation

#### General chair, scientific chair

- General Chair EnergyVis Workshop at IEEE VIS (Arnaud Prouzeau)
- General Chair Immersive Generative Design Workshop at IEEE ISMAR (Arnaud Prouzeau)
- General Chair ACM TEI'25 (Yvonne Jansen)

#### Member of the organizing committees

- Demo/Poster Chair ICAT-EGVE (Claudia Krogmeier)
- Workshop Chair IEEE ISMAR (Arnaud Prouzeau)
- Workshop Chair IHM (Arnaud Prouzeau)

#### 11.1.2 Scientific events: selection

#### Chair of conference program committees

• IEEE VIS, Area Program Chair (Pierre Dragicevic)

#### Member of the conference program committees

- IEEE VIS (Arnaud Prouzeau, Yvonne Jansen)
- 4th Latin American Workshop on Computational Neuroscience (LAWCN) 2023 (Fabien Lotte)
- IEEE ICAT 2023 (Fabien Lotte)
- CORTICO Days 2023 (Fabien Lotte)

#### Reviewer

- Arnaud Prouzeau: IEEE VR, ACM CHI, IHM, EuroVIS, IEEE ISMAR, ACM VRST, ACM ISS
- Pierre Dragicevic: ACM CHI, JPI, ACM TOCHI, IEEE VIS, EuroVis
- Yvonne Jansen: IEEE TVCG, ACM ToCHI, ACM CHI
- Aymeric Ferron: IEEE ISMAR, ACM IHM
- Hessam Djavaherpour: ACM CHI, IEEE Vis, ACM UIST
- Fabien Lotte: Int. BCI Meeting, CORTICO, IEEE ICAT, ACM CHI, IEEE VR
- Sébastien Rimbert: IEEE SMC, CORTICO

#### 11.1.3 Journal

#### Member of the editorial boards

- Member of the editorial board of the Journal of Perceptual Imaging (JPI) (Pierre Dragicevic)
- Member of the editorial board of the Springer Human–Computer Interaction Series (HCIS) (Pierre Dragicevic).
- Member of the advisory committee and editorial board of The Journal of Visualization and Interaction (JoVI) (Yvonne Jansen)
- Member of the editorial board (Associate Editor) of the Journal Brain-Computer Interfaces (Fabien Lotte)
- Member of the editorial board (Associate Editor) of the Journal IEEE Transactions on Biomedical Engineering (Fabien Lotte)
- Member of the editorial board of Journal of Neural Engineering (Fabien Lotte)
- Member of the editorial board (co-specialty chief editor) of Frontiers in Neuroergonomics, section Neurotechnology and Systems Neuroergonomics (Fabien Lotte)

#### **Reviewer - reviewing activities**

- Fabien Lotte: Frontiers in Human Neuroscience
- Sébastien Rimbert: Frontiers in Human Neuroscience, Frontiers in Neuroscience, PeerJ, Sensors
- Marc Welter: Journal of Perceptual Imaging

#### 11.1.4 Invited talks

- Hessam Djavaherpour: Invited for a talk at the ATLAS Institute, University of Colorado Boulder.
- Fabien Lotte:
  - "Towards understanding and tackling variabilities in Brain-Computer Interactions", Univ. Essex BCI Lab online BCI lectures series, online, Inaugural invited talk, December 2023
  - "On Variabilities Affecting Brain-Computer Interactions", 4th Latin-American Workshop on Computational Neursocience, Envigado, Colombia, closing keynote, November 2023
  - "Can Neurotechnologies contribute to global Peace?", USERN Virtual congress 2023, online, invited talk, November 2023
  - "Brain-computer Interface-based Motor and Cognitive Rehabilitation", NCU-RIKEN Workshop on Complex System for Health, Torun, Poland, invited plenary talk, Sept. 2023
  - "Machine Learning, Human Factors and Software solutions for out-of-the-lab BCI use", MBT Conference 2.0: Methods in Mobile EEG, Belgrade, Serbia, Keynote, Sept. 2023
  - "Comprendre et dompter les variabilités dans les interactions cerveau-ordinateur", Neurotechnologies Master Class France, online, invited plenary talk, Sept. 2023.
  - "Machine Learning methods to decode cognitive, affective and conative states from EEG signals", IntEr-HRI Competition (Intrinsic Error Evaluation during Human -Robot Interaction), IJCAI 2023, Macao/online, keynote, August 2023
  - "Passive Brain-Computer Interfaces for cognitive, perceptive, affective and conative states estimation", invited seminar, Macnica company, Tokyo, Japan, August 2023
  - "Towards understanding and tackling variabilities in Brain-Computer Interactions", Tokyo University of Agriculture and Technology, invited lecture, Tokyo, Japan, August 2023

- « Interagir avec des environnements réels ou virtuels par l'activité cérébrale: promesses, fantasmes et réalité », Colloque EPIQUE, Paris, France, keynote, July 2023
- « Les Interfaces Cerveau-Ordinateur », « Digital Natives », le colloque MMI Bordeaux, Bordeaux, May 2023
- "Machine and User learning aspects in Sensorimotor Brain-Computer Interface design", Research Training Group Neuromodulation kick-off workshop, keynote, University of Oldenburg, invited plenary talk, Oldenburg, Germany, March 2023
- "Addressing within-subject BCI variability with Riemannian classifiers", ISAE-Supaéero, Toulouse, France, January 2023
- Marc Welter: Decoding Aeshthetic Preference with multi-modal passive BCI, HYBRID, IRISA, Rennes, France, June 2023
- Sébastien Rimbert: Towards a better understanding of ERD and ERS in the context of BCI, CuttingEEG Conference, Lyon, France, Octobre 2023

Invited Poster:

• M. Welter & F. Lotte, 'EEG Oscillatory Correlates of Aesthetic Experience', Second International Workshop on Complex Systems Science and Health Neuroscience, Torun, Poland, September 2023 (Marc Welter, Fabien Lotte)

#### 11.1.5 Scientific expertise

#### **Hiring committes**

- Prof. Ecole Centrale Nantes (Martin Hachet)
- Prof. Ecole Centrale Lyon (Martin Hachet)
- Prof. Univ. Copenhagen (Martin Hachet)
- Member of Search Committee for Univ. Copenhagen (Pierre Dragicevic)

#### **Funded project reviewing**

• Scientific monitor for European FET project TOUCHLESS (Pierre Dragicevic)

#### 11.1.6 Research administration

- President "Commission des Emplois de Recherche", Inria Bordeaux (Martin Hachet)
- Member of the "Commission des Emplois Recherche", Innria Bordeaux (Fabien Lotte)
- Bureau du Hub France de "Australian-French Association for Research and Innovation (AFRAN)" (Arnaud Prouzeau)
- Member of the CER (Comité d'Éthique de la Recherche) Paris-Saclay (Pierre Dragicevic, Yvonne Jansen)
- Member of the CER Université de Bordeaux (Pierre Dragicevic, Yvonne Jansen)
- Co-departement leader of the Image & Sound department at LaBRI (Yvonne Jansen)
- Member of the scientic council of LaBRI (Yvonne Jansen, Aymeric Ferron)
- Member of the council of the EDMI doctoral school (Aymeric Ferron)
- Members of the governing board of CORTICO, the French association for BCI research (www.cortico.fr) (Fabien Lotte, Sebastien Rimbert)

#### 11.2 Teaching - Supervision - Juries

#### 11.2.1 Teaching

- Doctoral School: Interaction, Réalité Virtuelle et Réalité augmentée, 12h eqTD, EDMI, Université de Bordeaux (Martin Hachet)
- Master: Unity programing, 9h, M2 Université de Bordeaux (Vincent Casamayou)
- Master: Réalité Virtuelle, 12h eqTD, M2 Cognitive science, Université de Bordeaux (Martin Hachet)
- Master: Réalité Virtuelle, 3h eqTD, M2 Cognitive science, Université de Bordeaux (Arnaud Prouzeau)
- Master: Réalités Virtuelles et augmentées, 12h eqTD, M2 Computer science, Université de Bordeaux (Martin Hachet)
- Master: Neuroergonomie, 5h eqTD, M2 Cognitive science, Université de Bordeaux (Fabien Lotte)
- Master: Neuroergonomie, 2h eqTD, M2 Cognitive science, Université de Bordeaux (Sébastien Rimbert)
- Master: Augmented Reality, 15h eqTD, M2 Image Processing and Computer Vision (IPCV), Université de Bordeaux (Arnaud Prouzeau)
- Master: Facteurs Humains et Interactions Humain-Machine, 22h eqTD, M1 Cognitive science, Université de Bordeaux (Arnaud Prouzeau)
- Master: supervision of an end of studies project (3D object morphing) of Master 2 of University of Bordeaux, January-february-march 2023 (Ambre Assor)
- Master: Système de Gestion de Base de Données, 20h eqTD, 2A Filière Informatique, ENSEIRB-MATMECA (Bordeaux INP) (Aymeric Ferron)
- Master: Projet de programmation orienté objet en Java, 1A Filière Informatique, ENSEIRB-MATMECA (Morgane Koval)
- Master: Affective Decoding in/for Design, 6h, M2 Design, Université de Bordeaux Montaigne (Marc Welter)
- Bachelor: projet de développement logiciel, 29h, Université de Bordeaux (Edwige Chauvergne)
- Bachelor: Travaux encadrée de recherche, 10h eqTD, L3, Université de Bordeaux (David Trocellier)
- Bachelor: Perception action, 20 eqTD, L2, Université de Bordeaux (David Trocellier)
- Bachelor: Introduction a la programmation, 32 eqTD, L1, Université de Bordeaux (David Trocellier)
- Bachelor: Méthode de l'évaluation, L3 Psychologie, 24h eqTD, Université de Bordeaux (Emma Tison)
- Bachelor: Traitement de données, L2 Psychologie, 12h eqTD, Université de Bordeaux (Emma Tison)
- Bachelor: Introduction à la neuropsychologie, L1 Psychologie, 16h eqTD, Université de Bordeaux (Emma Tison)
- Bachelor: Tutorat informatique, Licence Pro Médiateurs santé pairs, 12h eqTD, Université de Bordeaux (Emma Tison)
- Bachelor: Design Workshop, L'art de video et le montage video, 12h, Université de Bordeaux, octobre 2023 (Claudia Krogmeier)
- Bachelor: Projet d'algorithmique et de programmation, 24h, 1A Filière Informatique, ENSEIRB-MATMECA (Bordeaux INP) (Aymeric Ferron)

- Bachelor: Projet de programmation en C, 1A Filière Informatique, ENSEIRB-MATMECA (Morgane Koval)
- Engineering school: Immersion and interaction with visual worlds, 7,5h eqtd, Graduate Degree Artificial Intelligence and Advanced Visual Computing, Ecole Polytechnique Palaiseau (Arnaud Prouzeau)
- Engineering school: Immersion and interaction with visual worlds, 4,5h eqtd, Graduate Degree Artificial Intelligence and Advanced Visual Computing, Ecole Polytechnique Palaiseau (Fabien Lotte
- Engineering school: Object-oriented programming, 34h, S3 ENSEIRB MATMECA (Morgane Koval)
- Supervision of interns from 3ème (9th grade) (Edwige Chauvergne, Aymeric Ferron, Maudeline Marlier, Vincent Casamayou, Pauline Dreyer, ...)

#### 11.2.2 Supervision

#### PhD theses

- Martin Hachet: Ambre Assor (33%), Maudeline Marlier (50%), Edwige Chauvergne (50%), Aymeric Ferron (33%), Vincent Casamayou (50%), Emma Tison (50%), Juliette Le Meudec (33%).
- Arnaud Prouzeau: Edwige Chauvergne (50%), Maudeline Marlier (50%), Juliette Le Meudec (33%), Ambre Assor (33%).
- Pierre Dragicevic: Léana Petiot (50%), Ambre Assor (33%), Aymeric Ferron (33%).
- Yvonne Jansen: Clara Rigaud (50%), Morgane Koval (100%), Aymeric Ferron (33%)
- Fabien Lotte: David Trocellier (50%), Marc Welter (100%), Pauline Dreyer (100%), Come Annicchiarico (33%), Valerie Marissens (33%), Maria Sayu Yamamoto (15%)
- Sebastien Rimbert: Valerie Marissens (33%)

#### Master's internships

- Pierre Dragicevic: Léana Petiot (50%).
- Yvonne Jansen: Aymeric Ferron (50%).
- Martin Hachet: Aymeric Ferron (50%).
- Sébastien Rimbert: Loic Bechon (66%).
- Fabien Lotte: Loic Bechon (33%), Juliette Meunier (33%), Jonathan Baum (33%), Ines Audinet (10%)
- David Trocellier: Juliette Meunier (66%)
- Marc Welter: Jonathan Baum (66%), Ines Audinet (90%)

#### 11.2.3 Juries

#### PhD juries with report (rapporteur)

- Emmanuel Courtoux Univ. Paris-Saclay (Martin Hachet)
- Maurice RekRut, Univ. Saarland, Germany (Fabien Lotte)
- Tsvetomira Tsoneva, Donders Institute, The Netherlands (Fabien Lotte)
- Oleksandr Zlatov, TU Berlin, Germany (Fabien Lotte)
- Leena Andersen, TU Branderburgen, Germany (Fabien Lotte)

#### PhD juries without report (examinateur)

- Emilie Yu, Université Nice Côte d'Azur (Martin Hachet)
- Nicolas Delcombel, IMT Atlantique (Arnaud Prouzeau)
- Laura Pruszko, Université Grenoble Alpes (Pierre Dragicevic)
- Xiaoqi Xu, ISae-SupAero, France (Fabien Lotte)
- Ambre Assor, Univ. Bordeaux, France (Fabien Lotte)

#### PhD follow-up committees (suivi de thèse)

- Clément Truillet, Université Toulouse 3 Paul-Sabatier (Pierre Dragicevic)
- Pierre Vaslin, Université de Nantes (Pierre Dragicevic)
- Melvin Even, Université de Bordeaux (Arnaud Prouzeau)
- · Hugo Laurent, Université de Bordeaux (Martin Hachet)
- Anais Pontiggia, Univ. Paris / Sorbonne Univ. / PSL (Fabien Lotte)
- Clementine Jacques, Univ. Paris / Sorbonne Univ. / PSL (Fabien Lotte)
- Marcel Hinns, Isaé-Supaéro (Fabien Lotte)
- Maxime Adolphe, Univ. Bordeaux (Fabien Lotte)
- Naomi Chaix Eichel, Univ. Bordeaux (Fabien Lotte)
- Maeva Andriantsoamberomanga, Univ. Bordeaux (Fabien Lotte)
- Subba Reddy Oota, Univ. Bordeaux (Fabien Lotte)

#### 11.3 Popularization

#### 11.3.1 Articles and contents

- "Réalité virtuelle et santé mentale : exit le divan, place au casque ?" The Conversation (Emma Tison)
- "Using Experimental Filmmaking to Create an Engaging Brain-Computer Interface." SIGGRAPH (Claudia Krogmeier)

#### 11.3.2 Education

• Yvonne Jansen and Pierre Dragicevic maintain the data physicalization wiki and the list of physical visualizations and related artefacts.

#### 11.3.3 Interventions

- "Fête de la science" for pupils from primary to high school, 9-13 October 2023 (Vincent Casamayou, Aymeric Ferron, Maudeline Marlier)
- "Immersion dans les troubles du spectre schizophrénique au moyen de la réalité augmentée", Pitch de thèse, Forum des Sciences Cognitives, April 2023 (Emma Tison)
- Using Augmented Reality to Reduce Stigma Towards Schizophrenia, Scientifique Psychédélique Aquitaine, October 2023 (Claudia Krogmeier)
- "Marché des connaissances", general public, January 21, 2023 (Aymeric Ferron)

- "Correspondances", 6-year-old pupils in elementary school, March 31, 2023 (Aymeric Ferron, Edwige Chauvergne)
- "Hackathon autour de l'investigation sur les algorithmes", students in journalism, computer science and information science, November 30, 2023 (Aymeric Ferron)
- MIMM "Moi informaticienne, moi mathématicienne" is an initiative of the University of Bordeaux, supported by the IMB. Its aim is to introduce middle and high school girls to the digital sciences and let them spend a week in the world of research. Presentation of the BCI / academic degree / research-experiments / questions-answers) 30 min carried out on Monday 06/02, Tuesday 07/02, Friday 10/02/2023 (Pauline Dreyer)
- BCI presentation for third-year ENSC students visiting Inria on Monday 25/09 (Pauline Dreyer)
- · 'Art ou Science, pourquoi chosir?', Semaine du cerveau, Bordeaux, France (Marc Welter)
- Organization of a Board games and cognitive science booth at the Cognitive Science Forum in Paris. (David Trocellier)
- Co-organizer of the Robotics and AI Hackathon, Hack1Robo, held in the Fab Lab at Cap Sciences (Bordeaux). 30 participants (David Trocellier)

## 12 Scientific production

#### **12.1** Major publications

- [1] C. Benaroch, K. Sadatnejad, A. Roc, A. Appriou, T. Monseigne, S. Pramij, J. Mladenović, L. Pillette, C. Jeunet and F. Lotte. 'Long-Term BCI Training of a Tetraplegic User: Adaptive Riemannian Classifiers and User Training'. In: *Frontiers in Human Neuroscience* 15 (18th Mar. 2021). DOI: 10.3389/fnhum .2021.635653. URL: https://hal.inria.fr/hal-03175115.
- [2] J. Frey, M. Daniel, J. Castet, M. Hachet and F. Lotte. 'Framework for Electroencephalography-based Evaluation of User Experience'. In: *CHI '16 - SIGCHI Conference on Human Factors in Computing System*. Ed. by ACM. San Jose, United States, May 2016. DOI: 10.1145/2858036.2858525. URL: https://hal.inria.fr/hal-01251014.
- [3] J. Frey, R. Gervais, S. Fleck, F. Lotte and M. Hachet. 'Teegi: Tangible EEG Interface'. In: *UIST-ACM User Interface Software and Technology Symposium*. Honolulu, United States: ACM, Oct. 2014. URL: https://hal.inria.fr/hal-01025621.
- [4] D. Furio, S. Fleck, B. Bousquet, J.-P. Guillet, L. Canioni and M. Hachet. 'HOBIT: Hybrid Optical Bench for Innovative Teaching'. In: *CHI'17 - Proceedings of the 2017 CHI Conference on Human Factors in Computing Systems*. Denver, United States, May 2017. DOI: 10.1145/3025453.3025789. URL: https://hal.inria.fr/hal-01455510.
- [5] A. Genay, A. Lécuyer and M. Hachet. 'Being an Avatar "for Real": a Survey on Virtual Embodiment in Augmented Reality'. In: *IEEE Transactions on Visualization and Computer Graphics* (2021), pp. 1–20. DOI: 10.1109/tvcg.2021.3099290. URL: https://hal.inria.fr/hal-03320680.
- [6] M. Hachet, J.-B. De La Rivière, J. Laviole, A. Cohé and S. Cursan. 'Touch-Based Interfaces for Interacting with 3D Content in Public Exhibitions'. In: *IEEE Computer Graphics and Applications* 33.2 (Mar. 2013), pp. 80–85. DOI: 10.1109/MCG.2013.34. URL: http://hal.inria.fr/hal-007 89500.
- J. Jankowski and M. Hachet. 'A Survey of Interaction Techniques for Interactive 3D Environments'. In: *Eurographics 2013 - STAR*. Girona, Spain, May 2013. URL: https://hal.inria.fr/hal-0078 9413.
- [8] C. Jeunet, B. N'Kaoua and F. Lotte. 'Advances in User-Training for Mental-Imagery Based BCI Control: Psychological and Cognitive Factors and their Neural Correlates'. In: *Progress in brain research* (Feb. 2016). URL: https://hal.inria.fr/hal-01302138.

- [9] M. Koval and Y. Jansen. 'Do You See What You Mean? Using Predictive Visualizations to Reduce Optimism in Duration Estimates'. In: CHI 2022 - Conference on Human Factors in Computing Systems. New Orleans, United States, 30th Apr. 2022. DOI: 10.1145/3491102.3502010. URL: https://inria.hal.science/hal-03599998.
- [10] F. Lotte, F. Larrue and C. Mühl. 'Flaws in current human training protocols for spontaneous Brain-Computer Interfaces: lessons learned from instructional design'. In: *Frontiers in Human Neurosciences* 7.568 (Sept. 2013). DOI: 10.3389/fnhum.2013.00568. URL: http://hal.inria.fr/hal-00862716.
- [11] L. Pillette, C. Jeunet, B. Mansencal, R. N'Kambou, B. N'Kaoua and F. Lotte. 'A physical learning companion for Mental-Imagery BCI User Training'. In: *International Journal of Human-Computer Studies* 136 (Apr. 2020). 102380. DOI: 10.1016/j.ijhcs.2019.102380. URL: https://hal.inri a.fr/hal-02434157.
- [12] A. Roc, L. Pillette, J. Mladenović, C. Benaroch, B. N'Kaoua, C. Jeunet and F. Lotte. 'A review of user training methods in brain computer interfaces based on mental tasks'. In: *Journal of Neural Engineering* (2020). DOI: 10.1088/1741-2552/abca17. URL: https://hal.archives-ouverte s.fr/hal-03009841.
- [13] K. Sauvé, P. Dragicevic and Y. Jansen. 'Edo: A Participatory Data Physicalization on the Climate Impact of Dietary Choices'. In: TEI 2023 - 17th International Conference on Tangible Embedded and Embodied Interaction. Warsaw (POLAND), Poland: ACM, 26th Feb. 2023. URL: https://inri a.hal.science/hal-03906849.
- [14] J. Sol Roo, R. Gervais, J. Frey and M. Hachet. 'Inner Garden: Connecting Inner States to a Mixed Reality Sandbox for Mindfulness'. In: *CHI '17 - International Conference of Human-Computer Interaction.* CHI '17. ACM. Denver, United States: ACM, May 2017. DOI: 10.1145/3025453.30257 43. URL: https://hal.archives-ouvertes.fr/hal-01455174.
- [15] J. Sol Roo and M. Hachet. 'One Reality: Augmenting How the Physical World is Experienced by combining Multiple Mixed Reality Modalities'. In: UIST 2017 - 30th ACM Symposium on User Interface Software and Technology. ACM. Quebec City, Canada, Oct. 2017. DOI: 10.1145/3126594 .3126638. URL: https://hal.archives-ouvertes.fr/hal-01572490.

#### 12.2 Publications of the year

#### International journals

- [16] A. Assor, A. Prouzeau, M. Hachet and P. Dragicevic. 'Handling Non-Visible Referents in Situated Visualizations'. In: *Transactions on Visualization & Computer Graphics (TVCG)* (25th Oct. 2023). URL: https://inria.hal.science/hal-04176381.
- P.-A. Cinquin, P. Guitton and H. Sauzéon. 'Towards Truly Accessible MOOCs for Persons with Cognitive Impairments: A Field Study'. In: *Human-Computer Interaction* 38.5-6 (10th May 2023).
   DOI: 10.1080/07370024.2021.2008250. URL: https://inria.hal.science/hal-03435461.
- [18] H. Djavaherpour, L. Moorman, F. Samavati and Y. Jansen. 'First Insights into INTUIT: An INteractive Tactile Physicalization for User Interpretation of RADAR Technology'. In: *IEEE Computer Graphics* and Applications 43.5 (14th Sept. 2023), pp. 91–98. DOI: 10.1109/MCG.2023.3286228. URL: https://hal.science/hal-04181117.
- [19] P. Dreyer, A. Roc, L. Pillette, S. Rimbert and F. Lotte. 'A large EEG database with users' profile information for motor imagery brain-computer interface research'. In: *Scientific Data* 10.1 (Sept. 2023), p. 580. DOI: 10.1038/s41597-023-02445-z. URL: https://inria.hal.science/hal-0 4197139.
- [20] B. Oral, P. Dragicevic, A. Telea and E. Dimara. 'Decoupling Judgment and Decision Making: A Tale of Two Tails'. In: *IEEE Transactions on Visualization and Computer Graphics* (2023). DOI: 10.1109/TVCG.2023.3346640. URL: https://hal.science/hal-04354869.

- [21] S. Rimbert and S. Fleck. 'Long-term kinesthetic motor imagery practice with a BCI: Impacts on user experience, motor cortex oscillations and BCI performances'. In: *Computers in Human Behavior* 146 (29th Apr. 2023), p. 107789. DOI: 10.1016/j.chb.2023.107789.URL: https://inria.hal .science/hal-04093422.
- [22] S. Rimbert, J. Lelarge, P. Guerci, S. J. Bidgoli, C. Meistelman, G. Cheron, A. M. Cebolla Alvarez and D. Schmartz. 'Detection of Motor Cerebral Activity After Median Nerve Stimulation During General Anesthesia (STIM-MOTANA): Protocol for a Prospective Interventional Study'. In: *JMIR Research Protocols* 12 (2023), e43870. DOI: 10.2196/43870. URL: https://inria.hal.science/hal-039 70975.
- [23] M. S. Yamamoto, K. Sadatnejad, T. Tanaka, M. R. Islam, F. Dehais, Y. Tanaka and F. Lotte. 'Modeling complex EEG data distribution on the Riemannian manifold toward outlier detection and multimodal classification'. In: *IEEE Transactions on Biomedical Engineering* (2023). DOI: 10.1109 /TBME.2023.3295769. URL: https://hal.science/hal-04181396.

#### International peer-reviewed conferences

- [24] A. Appriou and F. Lotte. 'Riemannian ElectroCardioGraphic signal classification'. In: Proceedings of the4th Latin-American Workshop on Computational Neuroscience. LAWCN 2023 - IV Latin-American Workshop on Computational Neuroscience. Envigado, Colombia, 28th Nov. 2023. URL: https://inria.hal.science/hal-04372193.
- [25] A. Assor, A. Prouzeau, P. Dragicevic and M. Hachet. 'Exploring Augmented Reality Waste Data Representations for Eco Feedback.' In: CHI EA '23: Extended Abstracts of the 2023 CHI Conference on Human Factors in Computing Systems. CHI 2023 - Conference on Human Factors in Computing Systems. Hambourg, Germany: ACM, 19th Apr. 2023, pp. 1–4. DOI: 10.1145/3544549.3583905. URL: https://inria.hal.science/hal-04096517.
- [26] E. Chauvergne. 'Understanding the Challenges of Immersive Authoring for End-Users'. In: IHM 2023 - 34ème Conférence Internationale Francophone sur l'Interaction Humain-Machine. Troyes, France, 3rd Apr. 2023. URL: https://hal.science/hal-04042308.
- [27] E. Chauvergne, M. Hachet and A. Prouzeau. 'Authoring Interactive and Immersive Experiences Using Programming by Demonstration'. In: *Proceedings of the 34th Conference on l'Interaction Humain-Machine (IHM '23)*. IHM 2023 - 34ème Conférence Internationale Francophone sur l'Interaction Humain-Machine. Troyes (France), France, 3rd Apr. 2023. DOI: 10.1145/358396 1.3583981. URL: https://hal.science/hal-04013866.
- [28] E. Chauvergne, M. Hachet and A. Prouzeau. 'User Onboarding in Virtual Reality: An Investigation of Current Practices'. In: *Proceedings of the 2023 CHI Conference on Human Factors in Computing Systems (CHI '23)*. CHI 2023 - Conference on Human Factors in Computing Systems. Hamburg, Germany, 24th Apr. 2023. DOI: 10.1145/3544548.3581211. URL: https://hal.science/hal-04009287.
- [29] K.-T. Chen, A. Prouzeau, J. Langmead, R. Whitelock-Jones, L. Lawrence, T. Dwyer, C. Hurter, D. Weiskopf and S. Goodwin. 'Gazealytics: A Unified and Flexible Visual Toolkit for Exploratory and Comparative Gaze Analysis'. In: ETRA 2023 ACM Symposium on Eye Tracking Research and Applications. 69. Tubingen, Germany: ACM, 23rd May 2023, pp. 1–7. DOI: 10.1145/3588015.3589 844. URL: https://enac.hal.science/hal-04144751.
- [30] B. Lee, A. Satyanarayan, M. Cordeil, A. Prouzeau, B. Jenny and T. Dwyer. 'Deimos: A Grammar of Dynamic Embodied Immersive Visualisation Morphs and Transitions'. In: CHI 2023 - CHI Conference on Human Factors in Computing Systems. 810. Hamburg, Germany: ACM, 23rd Apr. 2023, pp. 1–18. DOI: 10.1145/3544548.3580754. URL: https://hal.science/hal-04117248.
- [31] J. Liu, B. Ens, A. Prouzeau, J. Smiley, I. K. Nixon, S. Goodwin and T. Dwyer. 'DataDancing: An Exploration of the Design Space For Visualisation View Management for 3D Surfaces and Spaces'. In: *Proceedings of the 2023 CHI Conference on Human Factors in Computing Systems*. CHI 2023 -CHI Conference on Human Factors in Computing Systems. Hamburg, Germany: ACM, 23rd Apr. 2023, pp. 1–17. DOI: 10.1145/3544548.3580827. URL: https://hal.science/hal-04117262.

- [32] R. Otono, A. Genay, M. Perusquía-Hernández, N. Isoyama, H. Uchiyama, M. Hachet, A. Lécuyer and K. Kiyokawa. 'I'm Transforming! Effects of Visual Transitions to Change of Avatar on the Sense of Embodiment in AR'. In: 2023 IEEE Conference Virtual Reality and 3D User Interfaces (VR). VR 2023 -IEEE Conference on Virtual Reality and 3D User Interfaces. Shanghai, China, Mar. 2023, pp. 83–93. URL: https://inria.hal.science/hal-03968274.
- [33] V. P. Martin, A. Ferron, J.-L. Rouas and P. Philip. "Prediction of Sleepiness Ratings from Voice by Man and Machine": A Perceptual Experiment Replication Study'. In: ICASSP 2023 - IEEE International Conference on Acoustics, Speech and Signal Processing. 2023 IEEE International Conference on Acoustics, Speech and Signal Processing (ICASSP). Ixia-Ialyssos, Greece: IEEE, 4th June 2023. DOI: 10.1109/ICASSP49357.2023.10096193. URL: https://hal.science/hal-04124477.
- [34] V. P. Martin, A. Ferron, J.-L. Rouas, T. Shochi, L. Dupuy and P. Philip. 'Physiological vs. Subjective sleepiness: what can human hearing estimate better?' In: ICPhS 2023 - 20th International Congress of Phonetic Sciences. Proceedings of the 20th International Congress of Phonetic Sciences, Prague 2023. Prague, Czech Republic, 7th Aug. 2023, pp. 196–200. URL: https://hal.science/hal-041 80703.
- [35] V. P. Martin, J.-L. Rouas, A. Ferron and P. Philip. "Prediction of sleepiness ratings from voice by man and machine" : the Endymion replication perceptual study'. In: ICPhS 2023 - 20th International Congress of Phonetic Sciences. Proceedings of the 20th International Congress of Phonetic Sciences, Prague 2023. Prague, Czech Republic: GUARANT International spol., 7th Aug. 2023, pp. 201–205. URL: https://hal.science/hal-04180701.
- [36] C. Rigaud, G. Bailly and Y. Jansen. 'Knowledge Resources in Fabrication Workshops : Objectives and Challenges'. In: *Proceedings of the 34th Conference on l'Interaction Humain-Machine*. IHM'23: 34ème Conférence Internationale Francophone sur l'Interaction Humain-Machine. Troyes, France: ACM, 3rd Apr. 2023, pp. 1–13. DOI: 10.1145/3583961.3583974. URL: https://hal.sorbonne-u niversite.fr/hal-04015740.
- [37] S. Rimbert, D. Trocellier and F. Lotte. 'Impact of the baseline temporal selection on the ERD/ERS analysis for Motor Imagery-based BCI'. In: EMBC 2023 - 45th Annual International Conference of the IEEE Engineering in Medicine and Biology Society. Sydney, Australia, 24th July 2023. URL: https://inria.hal.science/hal-04077693.
- [38] K. Sauvé, P. Dragicevic and Y. Jansen. 'Edo: A Participatory Data Physicalization on the Climate Impact of Dietary Choices'. In: TEI 2023 - 17th International Conference on Tangible Embedded and Embodied Interaction. Warsaw (POLAND), Poland: ACM, 26th Feb. 2023. URL: https://inri a.hal.science/hal-03906849.
- [39] A. Verma, L. Morais, P. Dragicevic and F. Chevalier. 'Designing Resource Allocation Tools to Promote Fair Allocation: Do Visualization and Information Framing Matter?' In: CHI 2023 - Conference on Human Factors in Computing Systems. Hamburg, Germany: ACM, 23rd Apr. 2023. DOI: 10.1145/3 544548.3580739. URL: https://inria.hal.science/hal-04074164.
- [40] W. Wei, S. Huron and Y. Jansen. 'Towards Autocomplete Strategies for Visualization Construction'. In: *Proceedings of 2023 IEEE Conference on Visualization and Visual Analytics (VIS)*. 2023 IEEE Visualization and Visual Analytics (VIS). Melbourne, Australia: IEEE, 21st Oct. 2023, pp. 141–145. DOI: 10.1109/vis54172.2023.00037. URL: https://inria.hal.science/hal-04394592.
- [41] M. S. Yamamoto, A. Mellot, S. Chevallier and F Lotte. 'Novel SPD matrix representations considering cross-frequency coupling for EEG classification using Riemannian geometry'. In: EUSIPCO 2023 -The 31st European Signal Processing Conference. Helsinki, Finland, 4th Sept. 2023. URL: https: //hal.science/hal-04131609.

#### **Conferences without proceedings**

[42] Y. Jansen, A. Assor, P. Dragicevic, A. Ferron, A. Prouzeau, M. Hachet, T. Le Gallic, I. Ajdukovic, E. Montagner, E. Spiegelman and A. Sutan. 'An Interdisciplinary Approach to Designing and Evaluating Data-Driven Interactive Experiences for Sustainable Decision-Making'. In: Workshop on HCI for Climate Change at CHI 2023. Hamburg, Germany, 28th Apr. 2023. DOI: 10.5281/zenod o.7961762. URL: https://inria.hal.science/hal-04103414.

#### Scientific book chapters

[43] M. Le Goc, C. Perin, S. Follmer, J.-D. Fekete and P. Dragicevic. 'Zooids'. In: Making with Data: Physical Design and Craft in a Data-Driven World. A K Peters/CRC Press, 2023. URL: https://inr ia.hal.science/hal-03978632.

#### Doctoral dissertations and habilitation theses

 [44] P. Dragicevic. 'Small Data - Visualizing Simple Datasets for Communication and Decision Making'. Université de Bordeaux (UB), 23rd June 2023. URL: https://inria.hal.science/tel-0435269
 9.

#### **Reports & preprints**

- [45] A. Assor, A. Prouzeau, P. Dragicevic and M. Hachet. *Augmented Reality Waste Accumulation Visualizations*. 8th Mar. 2023. URL: https://hal.science/hal-03907474.
- [46] A. Ferron. Raising awareness of the impacts of eating habits on the environment: a data visualization exploration. RR-9512. Inria Centre at the University of Bordeaux, 15th June 2023. URL: https://ha l.science/hal-04129393.

#### Other scientific publications

- [47] M. Alimardani, V. Gamboa von Groll, N. Leeuwis, S. Rimbert, A. Roc, L. Pillette and F. Lotte. 'Does Gender Matter in Motor Imagery BCIs?' In: BCI Meeting 2023 - 10th International Balancing Innovation and Translation Meeting. Brussels, Belgium, 6th June 2023. DOI: 10.5281/zenodo.751 6451. URL: https://inria.hal.science/hal-04126907.
- [48] V. Casamayou, L. Canioni and M. Hachet. 'HQBIT: Performing quantum optics practical work in a hybrid environment'. In: ICERI 2023 - International Conference of Education, Research and Innovation. Seville, Spain, 13th Nov. 2023. URL: https://hal.science/hal-04214530.
- [49] P. Dreyer, A. Roc, S. Rimbert, F. Lotte and L. Pillette. 'DUPE MIBCI: Database with User's Profile and EEG signals for Motor Imagery Brain Computer Interface research'. In: BCI 2023 - 10th International BCI Meeting Balancing Innovation and Translation. Bruxelles, Belgium, 6th June 2023. URL: https: //hal.science/hal-04125666.
- [50] C. Letondal, A. Tabard, L. Bornes, A. Esteves, M. Hachet, V. Maquil and A. Roudaut. Tangible Interaction and Industrial Degrowth: Follow-up of a panel on environmental issues in tangible interfaces at ETIS 2022. 28th Apr. 2023. URL: https://enac.hal.science/hal-04076777.
- [51] S. Rimbert. 'Improving motor imagery detection with a BCI based on somesthetic non invasive stimulations'. In: 10th International BCI Meeting Balancing Innovation and Translation. Bruxelles, Belgium, 6th June 2023. URL: https://inria.hal.science/hal-04030312.
- [52] S. Rimbert, V. Marissens Cueva, M. Petieau, Z. Cheffi, G. M. Cheron, S. J. Bidgoli, A. M. Cebolla Alvarez and D. Schmartz. 'Detection of Cerebral Electroencephalographic Patterns After Median Nerve Stimulation During Propofol-Induced General Anesthesia : a Prospective Interventional Cohort Study'. In: Anesthesiology annual meeting 2023. San Francisco, United States, 13th Oct. 2023. URL: https://inria.hal.science/hal-04201221.
- [53] A. Roc and F. Lotte. 'What can we learn from user interviews in BCI sessions?' In: BCI 2023 10th International BCI Meeting Balancing Innovation and Translation. Bruxelles (BE), Belgium, 6th June 2023. URL: https://inria.hal.science/hal-04125216.
- [54] D. Trocellier, B. N'Kaoua and F. Lotte. 'Independent linear discriminant analysis : The first step in including covariates in EEG classification'. In: CORTICO 2023 - COllectif pour la Recherche Transdisciplinaire sur les Interfaces Cerveau-Ordinateur. Paris, France, 9th May 2023. URL: https: //hal.science/hal-04118675.
- [55] D. Trocellier, B. N'Kaoua and F. Lotte. 'Towards including covariates in EEG classification -a preliminary study on simulated data'. In: BCI Meeting 2023 - 10th International BCI Meeting. Bruxelles (BE), Belgium, 6th June 2023. URL: https://hal.science/hal-04031671.

- [56] M. Welter and F. Lotte. EEG Oscillatory Correlates Of Aesthetic Experience -A Review. Brussels, Belgium, 6th June 2023. URL: https://inria.hal.science/hal-04030297.
- [57] M. S. Yamamoto, S. Chevallier and F. Lotte. 'Effectiveness of cross-frequency phase-amplitude covariance as additional features for Riemannian BCIs'. In: BCI 2023 - 10th International BCI Meeting Balancing Innovation and Translation. Brussels, Belgium, 6th June 2023. DOI: 10.3217/97 8-3-85125-962-9-179. URL: https://hal.science/hal-04181391.

## 12.3 Cited publications

[58] T. Lauren, N. Rodier, B. Oriola, M. Hachet, C. Jouffrais and A. Brock. 'Inclusive Adaptation of Existing Board Games for Gamers with and without Visual Impairments using a Spatial Augmented Reality Framework for Touch Detection and Audio Feedback'. In: *Proceedings of the ACM on Human-Computer Interaction* 5.ISS (2021). DOI: 10.1145/3488550. URL: https://hal-enac.archivesouvertes.fr/hal-03405986.